According to REACH Regulation (EC) No 1907/2006, as amended by UK REACH Regulations SI 2019/758



Incozol 2

Revision Date: 30.04.2024

SECTION 1: Identification of the substance/mixture and of the company/undertaking

1.1 Product identifier

Trade name : Incozol 2

UK REACH Registration

Number

UK-01-1858223290-8-0001

Substance name : N-Butyl-2-(1-ethylpentyl)-1,3-oxazolidine

EC-No. : 425-660-0

1.2 Relevant identified uses of the substance or mixture and uses advised against

Product use : Intermediate

1.3 Details of the supplier of the safety data sheet

Company name of supplier : Incorez Limited

Miller Street Preston

Lancashire PR1 1EA

Telephone : +44(0)1772 201964
Telefax : +44(0)1772 255670
E-mail address of person : sds@incorez.com

responsible for the SDS

1.4 Emergency telephone number

National Chemical Emergency Centre (NCEC)

24 Hour Emergency Telephone Number +44 870 190 6777

SECTION 2: Hazards identification

2.1 Classification of the substance or mixture

Classification (REGULATION (EC) No 1272/2008)

Long-term (chronic) aquatic hazard, Cat- H411: Toxic to aquatic life with long lasting effects.

egory 2

2.2 Label elements

Labelling (REGULATION (EC) No 1272/2008)

Hazard pictograms :

Hazard statements : H411 Toxic to aquatic life with long lasting effects.

According to REACH Regulation (EC) No 1907/2006, as amended by UK REACH Regulations SI 2019/758



Incozol 2

Revision Date: 30.04.2024

Precautionary statements : Prevention:

P273 Avoid release to the environment.

Response:

P391 Collect spillage.

Disposal:

P501 Dispose of contents/container in accordance

with local regulation.

2.3 Other hazards

This substance/mixture contains no components considered to be either persistent, bioaccumulative and toxic (PBT), or very persistent and very bioaccumulative (vPvB) at levels of 0.1% or higher.

Ecological information: The substance/mixture does not contain components considered to have endocrine disrupting properties according to REACH Article 57(f) or Commission Delegated regulation (EU) 2017/2100 or Commission Regulation (EU) 2018/605 at levels of 0.1% or higher.

Toxicological information: The substance/mixture does not contain components considered to have endocrine disrupting properties according to REACH Article 57(f) or Commission Delegated regulation (EU) 2017/2100 or Commission Regulation (EU) 2018/605 at levels of 0.1% or higher.

SECTION 3: Composition/information on ingredients

3.1 Substances

EC-No. : 425-660-0

Chemical nature : Substance

Components

Chemical name	CAS-No.	Concentration (%	M-Factor, SCL, ATE
	EC-No.	w/w)	
N-Butyl-2-(1-ethylpentyl)- 1,3-oxazolidine	165101-57-5 425-660-0	100	
1,0-0Aa20110111 0	423-000-0		

According to REACH Regulation (EC) No 1907/2006, as amended by UK REACH Regulations SI 2019/758



Incozol 2

Date of last issue: 03.03.2023 Version 7.2 Print Date 30.04.2024

Revision Date: 30.04.2024

SECTION 4: First aid measures

4.1 Description of first aid measures

General advice No hazards which require special first aid measures.

If inhaled Move to fresh air.

In case of skin contact Take off contaminated clothing and shoes immediately.

Wash off with soap and plenty of water.

In case of eye contact Remove contact lenses.

Keep eye wide open while rinsing.

If eye irritation persists, consult a specialist.

If swallowed Do not induce vomiting without medical advice.

Rinse mouth with water.

Do not give milk or alcoholic beverages.

Never give anything by mouth to an unconscious person.

4.2 Most important symptoms and effects, both acute and delayed

Symptoms See Section 11 for more detailed information on health effects

and symptoms.

Risks : No known significant effects or hazards.

4.3 Indication of any immediate medical attention and special treatment needed

Treatment Treat symptomatically.

SECTION 5: Firefighting measures

5.1 Extinguishing media

Suitable extinguishing media : In case of fire, use water/water spray/water jet/carbon diox-

ide/sand/foam/alcohol resistant foam/chemical powder for

extinction.

5.2 Special hazards arising from the substance or mixture

Specific hazards during fire-

Do not allow run-off from fire fighting to enter drains or water

courses.

ucts

fighting

Hazardous combustion prod- : No hazardous combustion products are known

5.3 Advice for firefighters

Special protective equipment : In the event of fire, wear self-contained breathing apparatus.

According to REACH Regulation (EC) No 1907/2006, as amended by UK REACH Regulations SI 2019/758



Incozol 2

Revision Date: 30.04.2024

for firefighters

Further information : Collect contaminated fire extinguishing water separately. This

must not be discharged into drains.

Fire residues and contaminated fire extinguishing water must

be disposed of in accordance with local regulations.

SECTION 6: Accidental release measures

6.1 Personal precautions, protective equipment and emergency procedures

Personal precautions : For personal protection see section 8.

6.2 Environmental precautions

Environmental precautions : Do not flush into surface water or sanitary sewer system.

If the product contaminates rivers and lakes or drains inform

respective authorities.

6.3 Methods and material for containment and cleaning up

Methods for cleaning up : Soak up with inert absorbent material (e.g. sand, silica gel,

acid binder, universal binder, sawdust).

Keep in suitable, closed containers for disposal.

6.4 Reference to other sections

For personal protection see section 8.

SECTION 7: Handling and storage

7.1 Precautions for safe handling

Advice on safe handling : Avoid exceeding the given occupational exposure limits (see

section 8).

For personal protection see section 8.

Follow standard hygiene measures when handling chemical

products

Advice on protection against

fire and explosion

Normal measures for preventive fire protection.

Hygiene measures : Handle in accordance with good industrial hygiene and safety

practice. When using do not eat or drink. When using do not smoke. Wash hands before breaks and at the end of workday.

7.2 Conditions for safe storage, including any incompatibilities

Requirements for storage areas and containers

: Keep container tightly closed in a dry and well-ventilated place. Containers which are opened must be carefully resealed and kept upright to prevent leakage. Store in accord-

ance with local regulations.

According to REACH Regulation (EC) No 1907/2006, as amended by UK REACH Regulations SI 2019/758



Incozol 2

Revision Date: 30.04.2024

Further information on stor-

age stability

: No decomposition if stored and applied as directed.

7.3 Specific end use(s)

Specific use(s) : Consult most current local Product Data Sheet prior to any

use.

SECTION 8: Exposure controls/personal protection

8.1 Control parameters

Occupational Exposure Limits

Components	CAS-No.	Value type (Form of exposure)	Control parame- ters *	Basis *
		or exposure)	1013	

Contains no substances with occupational exposure limit values.

8.2 Exposure controls

Engineering measures

Maintain air concentrations below occupational exposure standards.

Ensure adequate ventilation, especially in confined areas.

Personal protective equipment

Eye/face protection : Safety glasses with side-shields conforming to EN166

Eye wash bottle with pure water

Hand protection : Chemical-resistant, impervious gloves complying with an ap-

proved standard must be worn at all times when handling chemical products. Reference number EN 374. Follow manu-

facturer specifications.

Suitable for short time use or protection against splashes:

Butyl rubber/nitrile rubber gloves (> 0,1 mm) Contaminated gloves should be removed.

Suitable for permanent exposure:

Viton gloves (0.4 mm), breakthrough time >30 min.

Skin and body protection : Protective clothing (e.g. Safety shoes acc. to EN ISO 20345,

long-sleeved working clothing, long trousers). Rubber aprons and protective boots are additionally recommended for mixing

and stirring work.

Respiratory protection : No special measures required.

Environmental exposure controls

General advice : Do not flush into surface water or sanitary sewer system.

If the product contaminates rivers and lakes or drains inform

respective authorities.

According to REACH Regulation (EC) No 1907/2006, as amended by UK REACH Regulations SI 2019/758



Incozol 2

Print Date 30.04.2024 Date of last issue: 03.03.2023 Version 7.2

Revision Date: 30.04.2024

SECTION 9: Physical and chemical properties

9.1 Information on basic physical and chemical properties

Physical state liquid Colour light yellow Odour sweet

Melting point/range / Freezing :

point

No data available

Boiling point/boiling range : ca. 260 °C

Flammability (solid, gas) No data available

Upper/lower flammability or explosive limits

Upper explosion limit / Up- : No data available

per flammability limit

Lower explosion limit /

Lower flammability limit

No data available

Flash point 103.1 °C

Method: closed cup

Auto-ignition temperature No data available

Decomposition temperature No data available

Not applicable pΗ

Viscosity

Viscosity, dynamic ca. 20 mPa.s (20 °C)

: > 7 mm2/s (40 °C)Viscosity, kinematic

Solubility(ies)

Water solubility insoluble

Partition coefficient: n-

octanol/water

No data available

Vapour pressure ca. 0,025 hPa

Density ca. 0,872 g/cm3 (20 °C)

Relative vapour density No data available

Particle characteristics No data available

According to REACH Regulation (EC) No 1907/2006, as amended by UK REACH Regulations SI 2019/758



Incozol 2

Revision Date: 30.04.2024

9.2 Other information

No data available

SECTION 10: Stability and reactivity

10.1 Reactivity

No dangerous reaction known under conditions of normal use.

10.2 Chemical stability

The product is chemically stable.

10.3 Possibility of hazardous reactions

Hazardous reactions : Stable under recommended storage conditions.

10.4 Conditions to avoid

Conditions to avoid : No data available

10.5 Incompatible materials

Materials to avoid : No data available

10.6 Hazardous decomposition products

No decomposition if stored and applied as directed.

SECTION 11: Toxicological information

11.1 Information on hazard classes as defined in Regulation (EC) No 1272/2008

Acute toxicity

Not classified based on available information.

Skin corrosion/irritation

Not classified based on available information.

Serious eye damage/eye irritation

Not classified based on available information.

Respiratory or skin sensitisation

Skin sensitisation

Not classified based on available information.

Respiratory sensitisation

Not classified based on available information.

Germ cell mutagenicity

Not classified based on available information.

According to REACH Regulation (EC) No 1907/2006, as amended by UK REACH Regulations SI 2019/758



Incozol 2

Date of last issue: 03.03.2023 Version 7.2 Print Date 30.04.2024

Revision Date: 30.04.2024

Carcinogenicity

Not classified based on available information.

Reproductive toxicity

Not classified based on available information.

STOT - single exposure

Not classified based on available information.

STOT - repeated exposure

Not classified based on available information.

Aspiration toxicity

Not classified based on available information.

11.2 Information on other hazards

Endocrine disrupting properties

Product:

Assessment The substance/mixture does not contain components consid-

> ered to have endocrine disrupting properties according to REACH Article 57(f) or Commission Delegated regulation (EU) 2017/2100 or Commission Regulation (EU) 2018/605 at

levels of 0.1% or higher.

SECTION 12: Ecological information

12.1 Toxicity

Components:

N-Butyl-2-(1-ethylpentyl)-1,3-oxazolidine:

Toxicity to fish : LC50 (Fish): 20 mg/l

Exposure time: 96 h

aquatic invertebrates

Toxicity to daphnia and other : EC50 (Daphnia magna (Water flea)): 9,5 mg/l

Exposure time: 48 h

Toxicity to algae/aquatic

plants

IC50 (Scenedesmus capricornutum (fresh water algae)): 12

Exposure time: 72 h

12.2 Persistence and degradability

No data available

12.3 Bioaccumulative potential

No data available

According to REACH Regulation (EC) No 1907/2006, as amended by UK REACH Regulations SI 2019/758



Incozol 2

Revision Date: 30.04.2024

12.4 Mobility in soil

No data available

12.5 Results of PBT and vPvB assessment

Product:

Assessment : This substance/mixture contains no components considered

to be either persistent, bioaccumulative and toxic (PBT), or very persistent and very bioaccumulative (vPvB) at levels of

0.1% or higher...

12.6 Endocrine disrupting properties

Product:

Assessment : The substance/mixture does not contain components consid-

ered to have endocrine disrupting properties according to REACH Article 57(f) or Commission Delegated regulation (EU) 2017/2100 or Commission Regulation (EU) 2018/605 at

levels of 0.1% or higher.

12.7 Other adverse effects

Product:

Additional ecological infor-

mation

An environmental hazard cannot be excluded in the event of

unprofessional handling or disposal.

Toxic to aquatic life with long lasting effects.

SECTION 13: Disposal considerations

13.1 Waste treatment methods

Product : The generation of waste should be avoided or minimized

wherever possible.

Empty containers or liners may retain some product residues. This material and its container must be disposed of in a safe

way.

Dispose of surplus and non-recyclable products via a licensed

waste disposal contractor.

Disposal of this product, solutions and any by-products should at all times comply with the requirements of environmental protection and waste disposal legislation and any regional

local authority requirements.

Avoid dispersal of spilled material and runoff and contact with

soil, waterways, drains and sewers.

According to REACH Regulation (EC) No 1907/2006, as amended by UK REACH Regulations SI 2019/758



Incozol 2

Date of last issue: 03.03.2023 Version 7.2 Print Date 30.04.2024

Revision Date: 30.04.2024

SECTION 14: Transport information

14.1 UN number or ID number

ADR : UN 3082 IMDG : UN 3082 IATA : UN 3082

14.2 UN proper shipping name

ADR : ENVIRONMENTALLY HAZARDOUS SUBSTANCE, LIQUID,

N.O.S.

(N-Butyl-2-(1-ethylpentyl)-1,3-oxazolidine)

IMDG : ENVIRONMENTALLY HAZARDOUS SUBSTANCE, LIQUID,

N.O.S.

(N-Butyl-2-(1-ethylpentyl)-1,3-oxazolidine)

IATA : Environmentally hazardous substance, liquid, n.o.s.

(N-Butyl-2-(1-ethylpentyl)-1,3-oxazolidine)

14.3 Transport hazard class(es)

Class Subsidiary risks

 ADR
 : 9

 IMDG
 : 9

 IATA
 : 9

14.4 Packing group

ADR

Packing group : III
Classification Code : M6
Hazard Identification Number : 90
Labels : 9
Tunnel restriction code : (-)

IMDG

Packing group : III
Labels : 9
EmS Code : F-A, S-F

IATA (Cargo)

Packing instruction (cargo : 964

aircraft)

Packing instruction (LQ) : Y964
Packing group : III

Labels : Miscellaneous

IATA (Passenger)

Packing instruction (passen- : 964

ger aircraft)

According to REACH Regulation (EC) No 1907/2006, as amended by UK REACH Regulations SI 2019/758



Incozol 2

Date of last issue: 03.03.2023 Print Date 30.04.2024 Version 7.2

Revision Date: 30.04.2024

Packing instruction (LQ) Y964 Packing group Ш

Labels Miscellaneous

14.5 Environmental hazards

Environmentally hazardous yes

IMDG

Marine pollutant yes

IATA (Passenger)

Environmentally hazardous yes

IATA (Cargo)

Environmentally hazardous yes

14.6 Special precautions for user

The transport classification(s) provided herein are for informational purposes only, and solely based upon the properties of the unpackaged material as it is described within this Safety Data Sheet. Transportation classifications may vary by mode of transportation, package sizes, and variations in regional or country regulations.

14.7 Maritime transport in bulk according to IMO instruments

Not applicable for product as supplied.

SECTION 15: Regulatory information

15.1 Safety, health and environmental regulations/legislation specific for the substance or mixture Relevant EU provisions transposed through retained EU law

UK REACH List of restrictions (Annex 17) Not applicable

UK REACH Candidate list of substances of very high

concern (SVHC) for Authorisation

The Persistent Organic Pollutants Regulations (retained Regulation (EU) 2019/1021 as amended for Great Brit-

ain)

International Chemical Weapons Convention (CWC)

Schedules of Toxic Chemicals and Precursors

Regulation (EC) No 1005/2009 on substances that de-

plete the ozone layer

UK REACH List of substances subject to authorisation

(Annex XIV)

GB Export and import of hazardous chemicals - Prior Informed Consent (PIC) Regulation

Not applicable

Not applicable

Not applicable

Not applicable

Not applicable

Not applicable

According to REACH Regulation (EC) No 1907/2006, as amended by UK REACH Regulations SI 2019/758



Incozol 2

Date of last issue: 03.03.2023 Version 7.2 Print Date 30.04.2024

Revision Date: 30.04.2024

Control of Major Accident Hazards Regulations E2 **ENVIRONMENTAL HAZARDS**

2015 (COMAH)

Volatile organic compounds : Law on the incentive tax for volatile organic compounds

(VOCV)

Volatile organic compounds (VOC) content: < 0% w/w

no VOC duties

Directive 2010/75/EU of 24 November 2010 on industrial emissions (integrated pollution prevention and control) Volatile organic compounds (VOC) content: < 0% w/w

If other regulatory information applies that is not already provided elsewhere in the Safety Data Sheet, then it is described in this subsection.

Health, safety and environmental regulation/legislation specific for the substance or mixture:

: Environmental Protection Act 1990 & Subsidiary Regulations Health and Safety at Work Act 1974 & Subsidiary Regulations Control of Substances Hazardous to Health Regulations (COSHH)

May be subject to the Control of Major Accident Hazards

Regulations (COMAH), and amendments.

15.2 Chemical safety assessment

A Chemical Safety Assessment has been carried out for this substance by the supplier.

SECTION 16: Other information

Full text of other abbreviations

ADR European Agreement concerning the International Carriage of

Dangerous Goods by Road

CAS Chemical Abstracts Service DNEL Derived no-effect level

Half maximal effective concentration EC50

GHS Globally Harmonized System

IATA International Air Transport Association

International Maritime Code for Dangerous Goods **IMDG** Median lethal dosis (the amount of a material, given all at LD50

once, which causes the death of 50% (one half) of a group of

test animals)

Median lethal concentration (concentrations of the chemical in LC50

air that kills 50% of the test animals during the observation

MARPOL International Convention for the Prevention of Pollution from

Ships, 1973 as modified by the Protocol of 1978

OEL Occupational Exposure Limit

PBT Persistent, bioaccumulative and toxic **PNEC** Predicted no effect concentration

REACH Regulation (EC) No 1907/2006 of the European Parliament

According to REACH Regulation (EC) No 1907/2006, as amended by UK REACH Regulations SI 2019/758



Incozol 2

Revision Date: 30.04.2024

and of the Council of 18 December 2006 concerning the Registration, Evaluation, Authorisation and Restriction of Chemicals (REACH), establishing a European Chemicals Agency

SVHC : Substances of Very High Concern

vPvB : Very persistent and very bioaccumulative

Further information

The information contained in this Safety Data Sheet corresponds to our level of knowledge at the time of publication. All warranties are excluded. Our most current General Sales Conditions shall apply. Please consult the product data sheet prior to any use and processing.

Changes as compared to previous version!

GB / EN

Annex to the extended safety data sheet (eSDS)

1. Overview of exposure scenarios (ES)

ES number	ES Code	Scenario name	Use descriptor	Page
1	1	Industrial manufacture of the substance	ERC 1; PROC 1, 2, 3, 4, 8B, 9	14
2	2	Formulation of sealants and adhesives	ERC 2; PROC 2, 3, 4, 5, 8A, 8B, 9	22
3	3	Formulation of coatings and fillers	ERC 2; PROC 2, 3, 4, 5, 8A, 8B, 9	31
4	4	Formulation of polymer preparations	ERC 3; PROC 2, 3, 4, 5, 8A, 8B, 9	40
5	5	Industrial application of sealants and adhesives	ERC 5; PROC 5, 7, 8B, 10, 14	50
6	6	Industrial application of coatings and fillers	ERC 5; PROC 5, 7, 8B, 10, 13	57
7	7	Professional application of sealants and adhesives (indoor)	ERC 8C; PROC 5, 8A, 10, 11, 14	65
8	8	Professional application of sealants and adhesives (out-door)	ERC 8F; PROC 5, 8A, 10, 11, 14	72
9	9	Professional application of coatings and fillers (indoor)	ERC 8C; PROC 5, 8A, 10, 11, 13	79
10	10	Professional application of coatings and fillers (outdoor)	ERC 8F; PROC 5, 8A, 10, 11, 13	86
11	11	Consumer use of sealants and adhesives (indoor)	ERC 8C; PC 1	92
12	12	Consumer use of sealants and adhesives (outdoor)	ERC 8F; PC 1	98
13	13	Consumer use of coatings and fillers (indoor)	ERC 8C; PC 9a, 9b	104

According to REACH Regulation (EC) No 1907/2006, as amended by UK REACH Regulations SI 2019/758



Incozol 2

Date of last issue: 03.03.2023 Version 7.2 Print Date 30.04.2024

Revision Date: 30.04.2024

ES nun	mber	ES Code	Scenario name	Use descriptor	Page
14	·	14	Consumer use of coatings and fillers (outdoor)	ERC 8F; PC 9a, 9b	108

1.1 General information

Human health - Worker

Acute/short term exposure

Peak exposure is considered to be not relevant for the identified use scenarios. Thus, the occupational conditions (OC) which have been implemented to control long term exposure are also sufficient to control acute/short term exposure. Consequently, a quantitative assessment of acute/short term exposure and the subsequent risk assessment are not needed and have not been included in chapter 9 and 10 of the CSR.

Long term exposure

A quantitative risk assessment has been performed in chapter 9 and 10 for all exposure scenarios, i.e. systemic effects after long term inhalation exposure and systemic effects after long term dermal exposure. PROC-specific OCs and RMMs are listed in the chapter 9 tables describing the scenarios. They are found to provide adequate control. If the manufacturer/user complies with these conditions and measurements the likelihood of systemic health effects is avoided.

Human health - Consumer

The substance is used in consumer products. Therefore, a qualitative exposure/risk assessment for the general population is conducted. Selected default scenarios from the ConsExpo fact sheet "Do-it-yourself products" were used as a worst-case scenario for inhalation and dermal exposure.

2.1 Scenario 1: Industrial manufacture of the substance (1)

This scenario is described by the following combinations of use descriptors. The corresponding contributing scenarios are described in the respective subchapters.

Description of ES 1

Free short title	Industrial manufacture of the substance (1)
Systematic title based on use descriptor	ERC 1; PROC 1, 2, 3, 4, 8B, 9
Name of constributing environmental scenario and corresponding ERC	ERC 1 Production of chemicals

According to REACH Regulation (EC) No 1907/2006, as amended by UK REACH Regulations SI 2019/758



Incozol 2

Date of last issue: 03.03.2023 Version 7.2 Print Date 30.04.2024

Revision Date: 30.04.2024

Name(s) of contributing worker scenarios and corresponding PROCs	PROC 1 - Use in closed process, no likelihood of exposure
	PROC 2 - Use in closed, continuous process with occasional controlled exposure
	PROC 3 - Use in closed batch process (synthesis or formulation)
	PROC 4 - Use in batch and other process (synthesis) where opportunity for exposure arises
	PROC 8b - Transfer of chemicals from/to vessels/ large containers at dedicated facilities
	PROC 9 - Transfer of chemicals into small containers (dedicated filling line)

2.2 Conditions of use affecting exposure

2.2.1 Contributing Scenario (1) controlling environmental exposure for ERC 1

Operational conditions	
Annual site tonnage	99 to/year
Daily amount used at site	4,950 kg/day
Release times per year	20 days/year
Local freshwater dilution factor	10
Local marine water dilution factor	100
Release fraction to air from process	5 %
Release fraction to wastewater from process	0 %
Release fraction to soil from process	0.010 %
Fraction tonnage to region	100 %
Fraction used at main source	100 %
STP	yes
River flow rate	18000 m³/day
Municipal sewage treatment plant discharge	2000000 L/day
Other modified EUSES values	·
Fraction released to waste water (Femis.water)	0% (justification: All waste solvents will be sent to disposal companies. Water of reaction is distilled off and it is unlikely that this will contain appreciable amounts of the substance or its degradation products. Local STP will get unintentional spillages or washings only.)

2.2.2 Contributing Scenario (2) controlling industrial worker exposure for PROC 1

Name of contributing scenario PROC 1 Use in closed process, no likelihood of exposure

According to REACH Regulation (EC) No 1907/2006, as amended by UK REACH Regulations SI 2019/758



Incozol 2

Date of last issue: 03.03.2023 Version 7.2 Print Date 30.04.2024

Revision Date: 30.04.2024

Product characteristics		
Physical state	liquid	
Concentration in substance	100 %	
Fugacity / Dustiness	low	
Frequency and duration of use		
Duration of activity	> 4 hours (default)	
Frequency of use	5 days / week	
Human factors not influenced by risk management		
Exposed skin surface 240 cm ²		
Other given operational conditions affecting workers exposure		
Location	indoors	
Domain	industrial	
Technical conditions and measures to control dispersion and exposure		
Local exhaust ventilation	no	
Conditions and measures related to personal protection, hygiene and health evaluation		
Protective gloves	Gloves APF 5 80 %	
Respiratory protection	no	

2.2.3 Contributing Scenario (3) controlling industrial worker exposure for PROC 2

Name of contributing scenario	PROC 2 Use in closed, continuous process with occasional controlled	
	exposure	
Product characteristics		
Physical state	liquid	
Concentration in substance	100 %	
Fugacity / Dustiness	low	
Frequency and duration of use		
Duration of activity	> 4 hours (default)	
Frequency of use	5 days / week	
Human factors not influenced by risk management		
Exposed skin surface	480 cm ²	
Other given operational conditions affecting workers exposure		
Location	indoors	
Domain	industrial	
Technical conditions and measures to control dispersion and exposure		

According to REACH Regulation (EC) No 1907/2006, as amended by UK REACH Regulations SI 2019/758



Incozol 2

Date of last issue: 03.03.2023 Version 7.2 Print Date 30.04.2024

Revision Date: 30.04.2024

Local exhaust ventilation	no	
Conditions and measures related to personal protection, hygiene and health evaluation		
Protective gloves	Gloves APF 5 80 %	
Respiratory protection	no	

2.2.4 Contributing Scenario (4) controlling industrial worker exposure for PROC 3		
Name of contributing scenario	PROC 3 Use in closed batch process (synthesis or formulation)	
Product characteristics		
Physical state	liquid	
Concentration in substance	100 %	
Fugacity / Dustiness	low	
Frequency and duration of use		
Duration of activity	> 4 hours (default)	
Frequency of use	5 days / week	
Human factors not influenced by risk management		
Exposed skin surface	240 cm ²	
Other given operational conditions affecting workers exposure		
Location	indoors	
Domain	industrial	
Technical conditions and measures to control dispersion and exposure		
Local exhaust ventilation	no	
Conditions and measures related to personal protection, hygiene and health evaluation		
Protective gloves	Gloves APF 5 80 %	
Respiratory protection	no	

2.2.5 Contributing Scenario (5) controlling industrial worker exposure for PROC 4

Name of contributing scenario	PROC 4 Use in batch and other process (synthesis) where opportunity for exposure arises	
Product characteristics		
Physical state	liquid	
Concentration in substance	100 %	
Fugacity / Dustiness	low	
Frequency and duration of use		
Duration of activity	> 4 hours (default)	
Frequency of use	5 days / week	

According to REACH Regulation (EC) No 1907/2006, as amended by UK REACH Regulations SI 2019/758



Incozol 2

Date of last issue: 03.03.2023 Version 7.2 Print Date 30.04.2024

Revision Date: 30.04.2024

Human factors not influenced by risk management					
Exposed skin surface	kin surface 480 cm ²				
Other given operational conditions affecting workers exposure					
Location indoors					
Domain	Oomain industrial				
Technical conditions and measures to control disper	Technical conditions and measures to control dispersion and exposure				
Local exhaust ventilation no					
Conditions and measures related to personal protect	ion, hygiene and health evaluation				
Protective gloves	Protective gloves Gloves APF 5 80 %				
Respiratory protection no					
Use of external/measured value inhalation Inhalation exposure was estimated using ART version 1.5.					

2.2.6 Contributing Scenario (6) controlling industrial worker exposure for PROC 8B

Name of contributing scenario PROC 8b Transfer of chemicals from/to vessels/ large containers at				
PROC 8b Transfer of chemicals from/to vessels/ large containers at dedicated facilities				
liquid				
100 %				
low				
> 4 hours (default)				
5 days / week				
Exposed skin surface 960 cm ²				
posure				
indoors				
industrial				
and exposure				
no				
hygiene and health evaluation				
Gloves APF 5 80 %				
no				
Inhalation exposure was estimated using ART version 1.5.				

2.2.7 Contributing Scenario (7) controlling industrial worker exposure for PROC 9

According to REACH Regulation (EC) No 1907/2006, as amended by UK REACH Regulations SI 2019/758



Incozol 2

Date of last issue: 03.03.2023 Version 7.2 Print Date 30.04.2024

Revision Date: 30.04.2024

Name of contributing scenario	PROC 9 Transfer of chemicals into small containers (dedicated filling line)		
Product characteristics			
Physical state	liquid		
Concentration in substance	100 %		
Fugacity / Dustiness	low		
Frequency and duration of use			
Duration of activity	> 4 hours (default)		
Frequency of use	5 days / week		
Human factors not influenced by risk managen	nent		
Exposed skin surface	480 cm^2		
Other given operational conditions affecting we	orkers exposure		
Location	indoors		
Domain	industrial		
Technical conditions and measures to control d	ispersion and exposure		
Local exhaust ventilation	no		
Conditions and measures related to personal pr	rotection, hygiene and health evaluation		
Protective gloves	Gloves APF 5 80 %		
Respiratory protection	no		
Use of external/measured value inhalation	Inhalation exposure was estimated using ART version 1.5.		

2.3 Exposure estimation

2.3.1 Contributing Scenario (1) controlling environmental exposure for ERC1 *Industrial manufacture of the substance*

The quantitative risk characterisation for this environmental exposure has been calculated using EasyTRA.

The environmental exposure calculation per compartment is based on the algorithms of the EU TGD 2003 Risk Assessment Spreadsheet Model 1.24a.

2.3.1.1 Aquatic compartment (including sediment)

Compartments	PEC	PNEC	RCR = PEC/PNEC	MSafe kg/d
Freshwater	6.41E-8 mg/L	0.0064 mg/L	0.00001	4.94E8
Freshwater sediment	2.51E-7 mg/kg _{dwt}	1.047 mg/kg _{dwt}	2.40E-7	2.07E10
Marine water	5.91E-9 mg/L	0.00064 mg/L	9.24E-6	5.36E8

According to REACH Regulation (EC) No 1907/2006, as amended by UK REACH Regulations SI 2019/758



Incozol 2

Date of last issue: 03.03.2023 Version 7.2 Print Date 30.04.2024

Revision Date: 30.04.2024

Compartments	PEC	PNEC	RCR = PEC/PNEC	MSafe kg/d
Marine water sediment	2.31E-8 mg/kg _{dwt}	0.1047 mg/kg _{dwt}	2.21E-7	2.24E10

2.3.1.2 Terrestrial compartment

Compartments	PEC	PNEC	RCR = PEC/PNEC	MSafe kg/d
Agricultural soil	0.000106 mg/kg _{dwt}	0.3029 mg/kg _{dwt}	0.000348	1.41E7

2.3.1.3 Microbiological activity in sewage treatment systems

Compartments	PEC	PNEC	RCR = PEC/PNEC	MSafe kg/d
STP	0 mg/L	18 mg/L	0	∞

2.3.2 Contributing Scenario (2) controlling industrial worker exposure for PROC 1 *Industrial manufacture of the substance*

The quantitative risk characterisation for this worker exposure has been calculated by EasyTRA.

The following table shows the exposure estimations via the dermal and inhalatory route together with the total exposure of workers over all routes.

Route	Exposure concentration (EC)	DNEL	Risk characterisation ratio = EC/DNEL
dermal, longterm systemic	0.006857 mg/kg _{bw} /day	16.7 mg/kg _{bw} /day	0.000411
inhalation, longterm systemic	0.094742 mg/m ³	29.4 mg/m³	0.003223
Combined routes	0.020392 mg/kg _{bw} /day	-	0.003633

2.3.3 Contributing Scenario (3) controlling industrial worker exposure for PROC 2 Industrial manufacture of the substance

The quantitative risk characterisation for this worker exposure has been calculated by EasyTRA.

The following table shows the exposure estimations via the dermal and inhalatory route together with the total exposure of workers over all routes.

According to REACH Regulation (EC) No 1907/2006, as amended by UK REACH Regulations SI 2019/758



Incozol 2

Date of last issue: 03.03.2023 Version 7.2 Print Date 30.04.2024

Revision Date: 30.04.2024

Route	Exposure concentration (EC)	DNEL	Risk characterisation ratio = EC/DNEL
dermal, longterm systemic	0.274286 mg/kg _{bw} /day	16.7 mg/kg _{bw} /day	0.016424
inhalation, longterm systemic	9.474 mg/m ³	29.4 mg/m ³	0.322251
Combined routes	1.628 mg/kg _{bw} /day	-	0.338675

2.3.4 Contributing Scenario (4) controlling industrial worker exposure for PROC 3 *Industrial manufacture of the substance*

The quantitative risk characterisation for this worker exposure has been calculated by EasyTRA.

The following table shows the exposure estimations via the dermal and inhalatory route together with the total exposure of workers over all routes.

Route	Exposure concentration (EC)	DNEL	Risk characterisation ratio = EC/DNEL
dermal, longterm systemic	0.137143 mg/kg _{bw} /day	16.7 mg/kg _{bw} /day	0.008212
inhalation, longterm systemic	28.423 mg/m³	29.4 mg/m ³	0.966752
Combined routes	4.198 mg/kg _{bw} /day	-	0.974964

2.3.5 Contributing Scenario (5) controlling industrial worker exposure for PROC 4 *Industrial manufacture of the substance*

The quantitative risk characterisation for this worker exposure has been calculated by EasyTRA.

The following table shows the exposure estimations via the dermal and inhalatory route together with the total exposure of workers over all routes.

Route	Exposure concentration (EC)	DNEL	Risk characterisation ratio = EC/DNEL
dermal, longterm systemic	1.371 mg/kg _{bw} /day	16.7 mg/kg _{bw} /day	0.082121
inhalation, longterm systemic (measured / external: Inhalation exposure was estimated using ART version 1.5.)	0.200 mg/m ³	29.4 mg/m ³	0.006803
Combined routes	1.4 mg/kg _{bw} /day	-	0.088924

2.3.6 Contributing Scenario (6) controlling industrial worker exposure for PROC 8B *Industrial manufacture of the substance*

According to REACH Regulation (EC) No 1907/2006, as amended by UK REACH Regulations SI 2019/758



Incozol 2

Date of last issue: 03.03.2023 Version 7.2 Print Date 30.04.2024

Revision Date: 30.04.2024

The quantitative risk characterisation for this worker exposure has been calculated by EasyTRA.

The following table shows the exposure estimations via the dermal and inhalatory route together with the total exposure of workers over all routes.

Route	Exposure concentration (EC)	DNEL	Risk characterisation ratio = EC/DNEL
dermal, longterm systemic	2.743 mg/kg _{bw} /day	16.7 mg/kg _{bw} /day	0.164243
inhalation, longterm systemic (measured / external: Inhalation exposure was estimated using ART version 1.5.)	0.460 mg/m ³	29.4 mg/m ³	0.015646
Combined routes	2.809 mg/kg _{bw} /day	-	0.179889

2.3.7 Contributing Scenario (7) controlling industrial worker exposure for PROC 9 *Industrial manufacture of the substance*

The quantitative risk characterisation for this worker exposure has been calculated by EasyTRA.

The following table shows the exposure estimations via the dermal and inhalatory route together with the total exposure of workers over all routes.

Route	Exposure concentration (EC)	DNEL	Risk characterisation ratio = EC/DNEL
dermal, longterm systemic	1.371 mg/kg _{bw} /day	16.7 mg/kg _{bw} /day	0.082121
inhalation, longterm systemic (measured / external: Inhalation exposure was estimated using ART version 1.5.)	0.460 mg/m ³	29.4 mg/m ³	0.015646
Combined routes	1.437 mg/kg _{bw} /day	-	0.097768

3.1 Scenario 2: Formulation of sealants and adhesives (2)

This scenario is described by the following combinations of use descriptors. The corresponding contributing scenarios are described in the respective subchapters.

Description of ES 2

Free short title	Formulation of sealants and adhesives (2)
Systematic title based on use descriptor	ERC 2; PROC 2, 3, 4, 5, 8A, 8B, 9
Name of constributing environmental scenario and corresponding ERC	ERC 2 Formulation of preparations

According to REACH Regulation (EC) No 1907/2006, as amended by UK REACH Regulations SI 2019/758



Incozol 2

Name(s) of contributing worker scenarios and corresponding PROCs	PROC 2 - Use in closed, continuous process with occasional controlled exposure	
	PROC 3 - Use in closed batch process (synthesis or formulation)	
	PROC 4 - Use in batch and other process (synthesis) where opportunity for exposure arises	
	PROC 5 - Mixing or blending in batch processes (multistage and/or significant contact)	
	PROC 8a - Transfer of chemicals from/to vessels/ large containers at non dedicated facilities	
	PROC 8b - Transfer of chemicals from/to vessels/ large containers at dedicated facilities	
	PROC 9 - Transfer of chemicals into small containers (dedicated filling line)	

3.2 Conditions of use affecting exposure

3.2.1 Contributing Scenario (1) controlling environmental exposure for ERC 2

Operational conditions	
Annual site tonnage	99 to/year
Daily amount used at site	450 kg/day
Release times per year	220 days/year
Local freshwater dilution factor	10
Local marine water dilution factor	100
Release fraction to air from process	3.6 %
Release fraction to wastewater from process	0 %
Release fraction to soil from process	0 %
Fraction tonnage to region	100 %
Fraction used at main source	100 %
STP	yes
River flow rate	18000 m ³ /day
Municipal sewage treatment plant discharge	2000000 L/day
Risk management measures	
SpERC	UserDefined_FEICA SPERC 2.1c.v2 (User-defined SpERC in accordance with the correspondent SpERC Fact Sheet (Reference: Date February 2013) provided by the association FEICA. For RMM specifications please refer to the correspondent SpERC factsheet.)

According to REACH Regulation (EC) No 1907/2006, as amended by UK REACH Regulations SI 2019/758



Incozol 2

Date of last issue: 03.03.2023 Version 7.2 Print Date 30.04.2024

Revision Date: 30.04.2024

r exposure for PROC 2	
PROC 2 Use in closed, continuous process with occasional controlle exposure	
liquid	
100 %	
low	
> 4 hours (default)	
5 days / week	
kposed skin surface 480 cm ²	
posure	
indoors	
industrial	
and exposure	
no	
, hygiene and health evaluation	
Gloves APF 5 80 %	
no	

3.2.3 Contributing Scenario (3) controlling industrial worker exposure for PROC 3

Name of contributing scenario	PROC 3 Use in closed batch process (synthesis or formulation)	
Product characteristics		
Physical state	liquid	
Concentration in substance	100 %	
Fugacity / Dustiness	low	
Frequency and duration of use		
Duration of activity	> 4 hours (default)	
Frequency of use	5 days / week	
Human factors not influenced by risk man	agement	
Exposed skin surface	240 cm ²	
Other given operational conditions affecting workers exposure		
Location	indoors	

According to REACH Regulation (EC) No 1907/2006, as amended by UK REACH Regulations SI 2019/758



Incozol 2

Date of last issue: 03.03.2023 Version 7.2 Print Date 30.04.2024

Revision Date: 30.04.2024

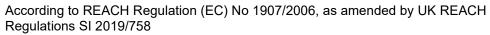
Domain	industrial	
Technical conditions and measures to control dispersion and exposure		
Local exhaust ventilation	no	
Conditions and measures related to personal protection, hygiene and health evaluation		
Protective gloves	Gloves APF 5 80 %	
Respiratory protection	no	

3.2.4 Contributing Scenario (4) controlling industrial worker exposure for PROC 4

Name of contributing scenario	PROC 4 Use in batch and other process (synthesis) where opportunity for exposure arises	
Product characteristics	Tot onposate action	
Physical state	liquid	
Concentration in substance	100 %	
Fugacity / Dustiness	low	
Frequency and duration of use		
Duration of activity	> 4 hours (default)	
Frequency of use	5 days / week	
Human factors not influenced by risk manageme	ent	
Exposed skin surface	480 cm ²	
Other given operational conditions affecting wo	rkers exposure	
Location	indoors	
Domain	industrial	
Technical conditions and measures to control dis	spersion and exposure	
Local exhaust ventilation	no	
Conditions and measures related to personal pro	otection, hygiene and health evaluation	
Protective gloves	Gloves APF 5 80 %	
Respiratory protection	no	
Use of external/measured value inhalation	Inhalation exposure was estimated using ART version 1.5.	

3.2.5 Contributing Scenario (5) controlling industrial worker exposure for PROC 5

e e	PROC 5 Mixing or blending in batch processes (multistage and/or significant contact)	
Product characteristics		
Physical state	liquid	
Concentration in substance	100 %	





Incozol 2

Date of last issue: 03.03.2023 Version 7.2 Print Date 30.04.2024

Revision Date: 30.04.2024

Fugacity / Dustiness	low	
Frequency and duration of use		
Duration of activity	> 4 hours (default)	
Frequency of use	5 days / week	
Human factors not influenced by risk management	t	
Exposed skin surface	480 cm^2	
Other given operational conditions affecting workers exposure		
Location	indoors	
Domain	industrial	
Technical conditions and measures to control dispersion and exposure		
Local exhaust ventilation	no	
Conditions and measures related to personal prote	ection, hygiene and health evaluation	
Protective gloves	Gloves APF 5 80 %	
Respiratory protection	no	
Use of external/measured value inhalation	Inhalation exposure was estimated using ART version 1.5.	

3.2.6 Contributing Scenario (6) controlling industrial worker exposure for PROC 8A

Name of contributing scenario	PROC 8a Transfer of chemicals from/to vessels/ large containers at non dedicated facilities	
	dedicated facilities	
Product characteristics		
Physical state	liquid	
Concentration in substance	100 %	
Fugacity / Dustiness	low	
Frequency and duration of use		
Duration of activity	> 4 hours (default)	
Frequency of use	5 days / week	
Human factors not influenced by risk management		
Exposed skin surface 960 cm ²		
Other given operational conditions affecting workers exposure		
Location	indoors	
Domain	industrial	
Technical conditions and measures to control dispersion and exposure		
Local exhaust ventilation	no	
Conditions and measures related to personal protection, hygiene and health evaluation		

According to REACH Regulation (EC) No 1907/2006, as amended by UK REACH Regulations SI 2019/758



Incozol 2

Date of last issue: 03.03.2023 Version 7.2 Print Date 30.04.2024

Revision Date: 30.04.2024

Protective gloves	Gloves APF 5 80 %
Respiratory protection	no
Use of external/measured value inhalation	Inhalation exposure was estimated using ART version 1.5.

3.2.7 Contributing Scenario (7) controlling industrial worker exposure for PROC 8B

Name of contributing scenario	PROC 8b Transfer of chemicals from/to vessels/ large containers at dedicated facilities			
Product characteristics				
Physical state	liquid			
Concentration in substance	100 %			
Fugacity / Dustiness	low			
Frequency and duration of use				
Duration of activity	> 4 hours (default)			
Frequency of use	5 days / week			
Human factors not influenced by risk managem	ent			
Exposed skin surface	960 cm ²			
Other given operational conditions affecting wo	rkers exposure			
Location	indoors			
Domain	industrial			
Technical conditions and measures to control di	spersion and exposure			
Local exhaust ventilation	no			
Conditions and measures related to personal pro	otection, hygiene and health evaluation			
Protective gloves	Gloves APF 5 80 %			
Respiratory protection	no			
Use of external/measured value inhalation	Inhalation exposure was estimated using ART version 1.5.			

3.2.8 Contributing Scenario (8) controlling industrial worker exposure for PROC 9

Name of contributing scenario	PROC 9 Transfer of chemicals into small containers (dedicated filling line)
Product characteristics	
Physical state	liquid
Concentration in substance	100 %
Fugacity / Dustiness	low
Frequency and duration of use	
Duration of activity	> 4 hours (default)

According to REACH Regulation (EC) No 1907/2006, as amended by UK REACH Regulations SI 2019/758



Incozol 2

Date of last issue: 03.03.2023 Version 7.2 Print Date 30.04.2024

Revision Date: 30.04.2024

Frequency of use	5 days / week			
Human factors not influenced by risk management				
Exposed skin surface	480 cm ²			
Other given operational conditions affecting workers ex	posure			
Location	indoors			
Domain	industrial			
Technical conditions and measures to control dispersion	and exposure			
Local exhaust ventilation no				
Conditions and measures related to personal protection	, hygiene and health evaluation			
Protective gloves	Gloves APF 5 80 %			
Respiratory protection	no			
Use of external/measured value inhalation	Inhalation exposure was estimated using ART version 1.5.			

3.3 Exposure estimation

3.3.1 Contributing Scenario (1) controlling environmental exposure for ERC2 Formulation of sealants and adhesives

The quantitative risk characterisation for this environmental exposure has been calculated using EasyTRA.

The environmental exposure calculation per compartment is based on the algorithms of the EU TGD 2003 Risk Assessment Spreadsheet Model 1.24a.

3.3.1.1 Aquatic compartment (including sediment)

Compartments	PEC	PNEC	RCR = PEC/PNEC	MSafe kg/d
Freshwater	6.41E-8 mg/L	0.0064 mg/L	0.00001	4.49E7
Freshwater sediment	2.51E-7 mg/kg _{dwt}	1.047 mg/kg _{dwt}	2.40E-7	1.88E9
Marine water	5.91E-9 mg/L	0.00064 mg/L	9.24E-6	4.87E7
Marine water sediment	2.31E-8 mg/kg _{dwt}	0.1047 mg/kg _{dwt}	2.21E-7	2.04E9

3.3.1.2 Terrestrial compartment

Compartments	PEC	PNEC	RCR = PEC/PNEC	MSafe kg/d
Agricultural soil	0.000076 mg/kg _{dwt}	0.3029 mg/kg _{dwt}	0.000251	1.78E6

According to REACH Regulation (EC) No 1907/2006, as amended by UK REACH Regulations SI 2019/758



Incozol 2

Date of last issue: 03.03.2023 Version 7.2 Print Date 30.04.2024

Revision Date: 30.04.2024

3.3.1.3 Microbiological activity in sewage treatment systems

Compartments	PEC	PNEC	RCR = PEC/PNEC	MSafe kg/d
STP	0 mg/L	18 mg/L	0	8

3.3.2 Contributing Scenario (2) controlling industrial worker exposure for PROC 2 Formulation of sealants and adhesives

The quantitative risk characterisation for this worker exposure has been calculated by EasyTRA.

The following table shows the exposure estimations via the dermal and inhalatory route together with the total exposure of workers over all routes.

Route	Exposure concentration (EC)	DNEL	Risk characterisation ratio = EC/DNEL
dermal, longterm systemic	0.274286 mg/kg _{bw} /day	16.7 mg/kg _{bw} /day	0.016424
inhalation, longterm systemic	9.474 mg/m³	29.4 mg/m ³	0.322251
Combined routes	1.628 mg/kg _{bw} /day	-	0.338675

3.3.3 Contributing Scenario (3) controlling industrial worker exposure for PROC 3 *Formulation of sealants and adhesives*

The quantitative risk characterisation for this worker exposure has been calculated by EasyTRA.

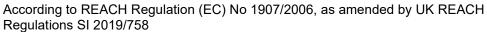
The following table shows the exposure estimations via the dermal and inhalatory route together with the total exposure of workers over all routes.

Route	Exposure concentration (EC)	DNEL	Risk characterisation ratio = EC/DNEL
dermal, longterm systemic	0.137143 mg/kg _{bw} /day	16.7 mg/kg _{bw} /day	0.008212
inhalation, longterm systemic	28.423 mg/m³	29.4 mg/m ³	0.966752
Combined routes	4.198 mg/kg _{bw} /day	-	0.974964

3.3.4 Contributing Scenario (4) controlling industrial worker exposure for PROC 4 Formulation of sealants and adhesives

The quantitative risk characterisation for this worker exposure has been calculated by EasyTRA.

The following table shows the exposure estimations via the dermal and inhalatory route together with the total expo-





Incozol 2

Date of last issue: 03.03.2023 Version 7.2 Print Date 30.04.2024

Revision Date: 30.04.2024

sure of workers over all routes.

Route	Exposure concentration (EC)	DNEL	Risk characterisation ratio = EC/DNEL
dermal, longterm systemic	1.371 mg/kg _{bw} /day	16.7 mg/kg _{bw} /day	0.082121
inhalation, longterm systemic (measured / external: Inhalation exposure was estimated using ART version 1.5.)	0.200 mg/m ³	29.4 mg/m ³	0.006803
Combined routes	1.4 mg/kg _{bw} /day	-	0.088924

3.3.5 Contributing Scenario (5) controlling industrial worker exposure for PROC 5 Formulation of sealants and adhesives

The quantitative risk characterisation for this worker exposure has been calculated by EasyTRA.

The following table shows the exposure estimations via the dermal and inhalatory route together with the total exposure of workers over all routes.

Route	Exposure concentration (EC)	DNEL	Risk characterisation ratio = EC/DNEL
dermal, longterm systemic	2.743 mg/kg _{bw} /day	16.7 mg/kg _{bw} /day	0.164243
inhalation, longterm systemic (measured / external: Inhalation exposure was estimated using ART version 1.5.)	2 mg/m³	29.4 mg/m ³	0.068027
Combined routes	3.029 mg/kg _{bw} /day	-	0.23227

3.3.6 Contributing Scenario (6) controlling industrial worker exposure for PROC 8A Formulation of sealants and adhesives

The quantitative risk characterisation for this worker exposure has been calculated by EasyTRA.

The following table shows the exposure estimations via the dermal and inhalatory route together with the total exposure of workers over all routes.

Route	Exposure concentration (EC)	DNEL	Risk characterisation ratio = EC/DNEL
dermal, longterm systemic	2.743 mg/kg _{bw} /day	16.7 mg/kg _{bw} /day	0.164243
inhalation, longterm systemic (measured / external: Inhalation exposure was estimated using ART version 1.5.)	4.5 mg/m ³	29.4 mg/m ³	0.153061
Combined routes	3.386 mg/kg _{bw} /day	-	0.317304

According to REACH Regulation (EC) No 1907/2006, as amended by UK REACH Regulations SI 2019/758



Incozol 2

Revision Date: 30.04.2024

3.3.7 Contributing Scenario (7) controlling industrial worker exposure for PROC 8B Formulation of sealants and adhesives

The quantitative risk characterisation for this worker exposure has been calculated by EasyTRA.

The following table shows the exposure estimations via the dermal and inhalatory route together with the total exposure of workers over all routes.

Route	Exposure concentration (EC)	DNEL	Risk characterisation ratio = EC/DNEL
dermal, longterm systemic	2.743 mg/kg _{bw} /day	16.7 mg/kg _{bw} /day	0.164243
inhalation, longterm systemic (measured / external: Inhalation exposure was estimated using ART version 1.5.)	0.460 mg/m ³	29.4 mg/m ³	0.015646
Combined routes	2.809 mg/kg _{bw} /day	-	0.179889

3.3.8 Contributing Scenario (8) controlling industrial worker exposure for PROC 9 Formulation of sealants and adhesives

The quantitative risk characterisation for this worker exposure has been calculated by EasyTRA.

The following table shows the exposure estimations via the dermal and inhalatory route together with the total exposure of workers over all routes.

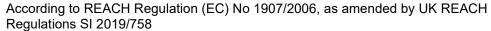
Route	Exposure concentration (EC)	DNEL	Risk characterisation ratio = EC/DNEL
dermal, longterm systemic	1.371 mg/kg _{bw} /day	16.7 mg/kg _{bw} /day	0.082121
inhalation, longterm systemic (measured / external: Inhalation exposure was estimated using ART version 1.5.)	0.460 mg/m ³	29.4 mg/m ³	0.015646
Combined routes	1.437 mg/kg _{bw} /day	-	0.097768

4.1 Scenario 3: Formulation of coatings and fillers (3)

This scenario is described by the following combinations of use descriptors. The corresponding contributing scenarios are described in the respective subchapters.

Description of ES 3

Free short title	Formulation of coatings and fillers (3)
Systematic title based on use descriptor	ERC 2; PROC 2, 3, 4, 5, 8A, 8B, 9





Incozol 2

Date of last issue: 03.03.2023 Version 7.2 Print Date 30.04.2024

Revision Date: 30.04.2024

Name of constributing environmental scenario and corresponding ERC	ERC 2 Formulation of preparations
Name(s) of contributing worker scenarios and corresponding PROCs	PROC 2 - Use in closed, continuous process with occasional controlled exposure
	PROC 3 - Use in closed batch process (synthesis or formulation)
	PROC 4 - Use in batch and other process (synthesis) where opportunity for exposure arises
	PROC 5 - Mixing or blending in batch processes (multistage and/or significant contact)
	PROC 8a - Transfer of chemicals from/to vessels/ large containers at non dedicated facilities
	PROC 8b - Transfer of chemicals from/to vessels/ large containers at dedicated facilities
	PROC 9 - Transfer of chemicals into small containers (dedicated filling line)

4.2 Conditions of use affecting exposure

4.2.1 Contributing Scenario (1) controlling environmental exposure for ERC 2

Operational conditions	
Annual site tonnage	99 to/year
Daily amount used at site	440 kg/day
Release times per year	225 days/year
Local freshwater dilution factor	10
Local marine water dilution factor	100
Release fraction to air from process	0.600 %
Release fraction to wastewater from process	0 %
Release fraction to soil from process	0 %
Fraction tonnage to region	100 %
Fraction used at main source	100 %
STP	yes
River flow rate	18000 m ³ /day
Municipal sewage treatment plant discharge	2000000 L/day
Risk management measures	
SpERC	CEPE SPERC 2.1b1.v1 - CEPE - Formulation of Organic Solvent Borne Coatings and Inks - Small Scale (<100 tpa solvent use) - VOC

According to REACH Regulation (EC) No 1907/2006, as amended by UK REACH Regulations SI 2019/758



Incozol 2

Date of last issue: 03.03.2023 Version 7.2 Print Date 30.04.2024

Revision Date: 30.04.2024

exposure for PROC 2	
PROC 2 Use in closed, continuous process with occasional controlle exposure	
liquid	
100 %	
low	
> 4 hours (default)	
5 days / week	
480 cm ²	
posure	
indoors	
industrial	
and exposure	
no	
hygiene and health evaluation	
Gloves APF 5 80 %	
no	

4.2.3 Contributing Scenario (3) controlling industrial worker exposure for PROC 3

Name of contributing scenario	PROC 3 Use in closed batch process (synthesis or formulation)
Product characteristics	
Physical state	liquid
Concentration in substance	100 %
Fugacity / Dustiness	low
Frequency and duration of use	
Duration of activity	> 4 hours (default)
Frequency of use	5 days / week
Human factors not influenced by risk man	agement
Exposed skin surface	240 cm^2
Other given operational conditions affecting	g workers exposure
Location	indoors

According to REACH Regulation (EC) No 1907/2006, as amended by UK REACH Regulations SI 2019/758



Incozol 2

Date of last issue: 03.03.2023 Version 7.2 Print Date 30.04.2024

Revision Date: 30.04.2024

Domain	industrial	
Technical conditions and measures to control dispersion and exposure		
Local exhaust ventilation	aust ventilation no	
Conditions and measures related to personal protection, hygiene and health evaluation		
Protective gloves	Gloves APF 5 80 %	
Respiratory protection	no	

4.2.4 Contributing Scenario (4) controlling industrial worker exposure for PROC 4.

4.2.4 Contributing Scenario (4) controlling industria		
Name of contributing scenario	PROC 4 Use in batch and other process (synthesis) where opportunity	
	for exposure arises	
Product characteristics		
Physical state	liquid	
Concentration in substance	100 %	
Fugacity / Dustiness	low	
Frequency and duration of use		
Duration of activity	> 4 hours (default)	
Frequency of use	5 days / week	
Human factors not influenced by risk managem	ent	
Exposed skin surface	480 cm ²	
Other given operational conditions affecting wo	rkers exposure	
Location	indoors	
Domain	industrial	
Technical conditions and measures to control di	spersion and exposure	
Local exhaust ventilation	no	
Conditions and measures related to personal pro	otection, hygiene and health evaluation	
Protective gloves	Gloves APF 5 80 %	
Respiratory protection	no	
Use of external/measured value inhalation	Inhalation exposure was estimated using ART version 1.5.	

4.2.5 Contributing Scenario (5) controlling industrial worker exposure for PROC 5

e e	PROC 5 Mixing or blending in batch processes (multistage and/or significant contact)
Product characteristics	
Physical state	liquid
Concentration in substance	100 %

According to REACH Regulation (EC) No 1907/2006, as amended by UK REACH Regulations SI 2019/758



Incozol 2

Date of last issue: 03.03.2023 Version 7.2 Print Date 30.04.2024

Revision Date: 30.04.2024

Fugacity / Dustiness	low	
Frequency and duration of use		
Duration of activity	> 4 hours (default)	
Frequency of use	5 days / week	
Human factors not influenced by risk management		
Exposed skin surface	480 cm ²	
Other given operational conditions affecting worker	s exposure	
Location	indoors	
Domain	industrial	
Technical conditions and measures to control disper	sion and exposure	
Local exhaust ventilation	no	
Conditions and measures related to personal protect	tion, hygiene and health evaluation	
Protective gloves	Gloves APF 5 80 %	
Respiratory protection	no	
Use of external/measured value inhalation	Inhalation exposure was estimated using ART version 1.5.	

4.2.6 Contributing Scenario (6) controlling industrial worker exposure for PROC 8A

Name of contributing scenario	PROC 8a Transfer of chemicals from/to vessels/ large containers at non dedicated facilities	
Product characteristics		
Physical state	liquid	
Concentration in substance	100 %	
Fugacity / Dustiness	low	
Frequency and duration of use		
Duration of activity	> 4 hours (default)	
Frequency of use	5 days / week	
Human factors not influenced by risk ma	nagement	
Exposed skin surface	960 cm ²	
Other given operational conditions affects	ing workers exposure	
Location	indoors	
Domain	industrial	
Technical conditions and measures to con	trol dispersion and exposure	
Local exhaust ventilation	no	
Conditions and measures related to perso	nal protection, hygiene and health evaluation	

According to REACH Regulation (EC) No 1907/2006, as amended by UK REACH Regulations SI 2019/758



Incozol 2

Date of last issue: 03.03.2023 Version 7.2 Print Date 30.04.2024

 Revision Date: 30.04.2024

Protective gloves	Gloves APF 5 80 %
Respiratory protection	no
Use of external/measured value inhalation	Inhalation exposure was estimated using ART version 1.5.

4.2.7 Contributing Scenario (7) controlling industrial				
Name of contributing scenario	PROC 8b Transfer of chemicals from/to vessels/ large containers at dedicated facilities			
D. 1. (1. (1. (1. (1. (1. (1. (1. (1. (1.	dedicated facilities			
Product characteristics				
Physical state	liquid			
Concentration in substance	100 %			
Fugacity / Dustiness	low			
Frequency and duration of use				
Duration of activity	> 4 hours (default)			
Frequency of use	5 days / week			
Human factors not influenced by risk managemen	nt			
Exposed skin surface	960 cm ²			
Other given operational conditions affecting work	kers exposure			
Location	indoors			
Domain	industrial			
Technical conditions and measures to control dispersion and exposure				
Local exhaust ventilation	no			
Conditions and measures related to personal protection, hygiene and health evaluation				
Protective gloves	Gloves APF 5 80 %			
Respiratory protection	no			
Use of external/measured value inhalation	Inhalation exposure was estimated using ART version 1.5.			

4.2.8 Contributing Scenario (8) controlling industrial worker exposure for PROC 9

Name of contributing scenario	PROC 9 Transfer of chemicals into small containers (dedicated filling line)	
Product characteristics		
Physical state	liquid	
Concentration in substance	100 %	
Fugacity / Dustiness	low	
Frequency and duration of use		
Duration of activity	> 4 hours (default)	

According to REACH Regulation (EC) No 1907/2006, as amended by UK REACH Regulations SI 2019/758



Incozol 2

Date of last issue: 03.03.2023 Version 7.2 Print Date 30.04.2024

Revision Date: 30.04.2024

Frequency of use	5 days / week			
Human factors not influenced by risk management				
Exposed skin surface	480 cm ²			
Other given operational conditions affecting workers exposure				
Location	indoors			
Domain	industrial			
Technical conditions and measures to control dispersion and exposure				
Local exhaust ventilation no				
Conditions and measures related to personal protection	, hygiene and health evaluation			
Protective gloves	Gloves APF 5 80 %			
Respiratory protection	no			
Use of external/measured value inhalation	Inhalation exposure was estimated using ART version 1.5.			

4.3 Exposure estimation

4.3.1 Contributing Scenario (1) controlling environmental exposure for ERC2 Formulation of coatings and fillers

The quantitative risk characterisation for this environmental exposure has been calculated using EasyTRA.

The environmental exposure calculation per compartment is based on the algorithms of the EU TGD 2003 Risk Assessment Spreadsheet Model 1.24a.

4.3.1.1 Aquatic compartment (including sediment)

Compartments	PEC	PNEC	RCR = PEC/PNEC	MSafe kg/d
Freshwater	6.41E-8 mg/L	0.0064 mg/L	0.00001	4.39E7
Freshwater sediment	2.51E-7 mg/kg _{dwt}	1.047 mg/kg _{dwt}	2.40E-7	1.84E9
Marine water	5.91E-9 mg/L	0.00064 mg/L	9.24E-6	4.76E7
Marine water sediment	2.31E-8 mg/kg _{dwt}	0.1047 mg/kg _{dwt}	2.21E-7	1.99E9

4.3.1.2 Terrestrial compartment

Compartments	PEC	PNEC	RCR = PEC/PNEC	MSafe kg/d
Agricultural soil	0.000013 mg/kg _{dwt}	0.3029 mg/kg _{dwt}	0.000042	1.04E7

According to REACH Regulation (EC) No 1907/2006, as amended by UK REACH Regulations SI 2019/758



Incozol 2

Date of last issue: 03.03.2023 Version 7.2 Print Date 30.04.2024

Revision Date: 30.04.2024

4.3.1.3 Microbiological activity in sewage treatment systems

Compartments	PEC	PNEC	RCR = PEC/PNEC	MSafe kg/d
STP	0 mg/L	18 mg/L	0	∞

4.3.2 Contributing Scenario (2) controlling industrial worker exposure for PROC 2 Formulation of coatings and fillers

The quantitative risk characterisation for this worker exposure has been calculated by EasyTRA.

The following table shows the exposure estimations via the dermal and inhalatory route together with the total exposure of workers over all routes.

Route	Exposure concentration (EC)	DNEL	Risk characterisation ratio = EC/DNEL
dermal, longterm systemic	0.274286 mg/kg _{bw} /day	16.7 mg/kg _{bw} /day	0.016424
inhalation, longterm systemic	9.474 mg/m³	29.4 mg/m ³	0.322251
Combined routes	1.628 mg/kg _{bw} /day	-	0.338675

4.3.3 Contributing Scenario (3) controlling industrial worker exposure for PROC 3 Formulation of coatings and fillers

The quantitative risk characterisation for this worker exposure has been calculated by EasyTRA.

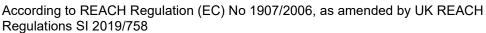
The following table shows the exposure estimations via the dermal and inhalatory route together with the total exposure of workers over all routes.

Route	Exposure concentration (EC)	DNEL	Risk characterisation ratio = EC/DNEL
dermal, longterm systemic	0.137143 mg/kg _{bw} /day	16.7 mg/kg _{bw} /day	0.008212
inhalation, longterm systemic	28.423 mg/m³	29.4 mg/m ³	0.966752
Combined routes	4.198 mg/kg _{bw} /day	-	0.974964

4.3.4 Contributing Scenario (4) controlling industrial worker exposure for PROC 4 Formulation of coatings and fillers

The quantitative risk characterisation for this worker exposure has been calculated by EasyTRA.

The following table shows the exposure estimations via the dermal and inhalatory route together with the total expo-





Incozol 2

Date of last issue: 03.03.2023 Version 7.2 Print Date 30.04.2024

Revision Date: 30.04.2024

sure of workers over all routes.

Route	Exposure concentration (EC)	DNEL	Risk characterisation ratio = EC/DNEL
dermal, longterm systemic	1.371 mg/kg _{bw} /day	16.7 mg/kg _{bw} /day	0.082121
inhalation, longterm systemic (measured / external: Inhalation exposure was estimated using ART version 1.5.)	0.200 mg/m ³	29.4 mg/m ³	0.006803
Combined routes	1.4 mg/kg _{bw} /day	-	0.088924

4.3.5 Contributing Scenario (5) controlling industrial worker exposure for PROC 5 *Formulation of coatings and fillers*

The quantitative risk characterisation for this worker exposure has been calculated by EasyTRA.

The following table shows the exposure estimations via the dermal and inhalatory route together with the total exposure of workers over all routes.

Route	Exposure concentration (EC)	DNEL	Risk characterisation ratio = EC/DNEL
dermal, longterm systemic	2.743 mg/kg _{bw} /day	16.7 mg/kg _{bw} /day	0.164243
inhalation, longterm systemic (measured / external: Inhalation exposure was estimated using ART version 1.5.)	2 mg/m³	29.4 mg/m ³	0.068027
Combined routes	3.029 mg/kg _{bw} /day	-	0.23227

4.3.6 Contributing Scenario (6) controlling industrial worker exposure for PROC 8A Formulation of coatings and fillers

The quantitative risk characterisation for this worker exposure has been calculated by EasyTRA.

The following table shows the exposure estimations via the dermal and inhalatory route together with the total exposure of workers over all routes.

Route	Exposure concentration (EC)	DNEL	Risk characterisation ratio = EC/DNEL
dermal, longterm systemic	2.743 mg/kg _{bw} /day	16.7 mg/kg _{bw} /day	0.164243
inhalation, longterm systemic (measured / external: Inhalation exposure was estimated using ART version 1.5.)	4.5 mg/m ³	29.4 mg/m ³	0.153061
Combined routes	3.386 mg/kg _{bw} /day	-	0.317304

According to REACH Regulation (EC) No 1907/2006, as amended by UK REACH Regulations SI 2019/758



Incozol 2

Revision Date: 30.04.2024

4.3.7 Contributing Scenario (7) controlling industrial worker exposure for PROC 8B Formulation of coatings and fillers

The quantitative risk characterisation for this worker exposure has been calculated by EasyTRA.

The following table shows the exposure estimations via the dermal and inhalatory route together with the total exposure of workers over all routes.

Route	Exposure concentration (EC)	DNEL	Risk characterisation ratio = EC/DNEL
dermal, longterm systemic	2.743 mg/kg _{bw} /day	16.7 mg/kg _{bw} /day	0.164243
inhalation, longterm systemic (measured / external: Inhalation exposure was estimated using ART version 1.5.)	0.460 mg/m ³	29.4 mg/m ³	0.015646
Combined routes	2.809 mg/kg _{bw} /day	-	0.179889

4.3.8 Contributing Scenario (8) controlling industrial worker exposure for PROC 9 Formulation of coatings and fillers

The quantitative risk characterisation for this worker exposure has been calculated by EasyTRA.

The following table shows the exposure estimations via the dermal and inhalatory route together with the total exposure of workers over all routes.

Route	Exposure concentration (EC)	DNEL	Risk characterisation ratio = EC/DNEL
dermal, longterm systemic	1.371 mg/kg _{bw} /day	16.7 mg/kg _{bw} /day	0.082121
inhalation, longterm systemic (measured / external: Inhalation exposure was estimated using ART version 1.5.)	0.460 mg/m ³	29.4 mg/m ³	0.015646
Combined routes	1.437 mg/kg _{bw} /day	-	0.097768

5.1 Scenario 4: Formulation of polymer preparations (4)

This scenario is described by the following combinations of use descriptors. The corresponding contributing scenarios are described in the respective subchapters.

Description of ES 4

Free short title	Formulation of polymer preparations (4)
Systematic title based on use descriptor	ERC 3; PROC 2, 3, 4, 5, 8A, 8B, 9

According to REACH Regulation (EC) No 1907/2006, as amended by UK REACH Regulations SI 2019/758



Incozol 2

Date of last issue: 03.03.2023 Version 7.2 Print Date 30.04.2024

Revision Date: 30.04.2024

Name of constributing environmental scenario and corresponding ERC	ERC 3 Formulation in articles
Name(s) of contributing worker scenarios and corresponding PROCs	PROC 2 - Use in closed, continuous process with occasional controlled exposure
	PROC 3 - Use in closed batch process (synthesis or formulation)
	PROC 4 - Use in batch and other process (synthesis) where opportunity for exposure arises
	PROC 5 - Mixing or blending in batch processes (multistage and/or significant contact)
	PROC 8a - Transfer of chemicals from/to vessels/ large containers at non dedicated facilities
	PROC 8b - Transfer of chemicals from/to vessels/ large containers at dedicated facilities
	PROC 9 - Transfer of chemicals into small containers (dedicated filling line)

5.2 Conditions of use affecting exposure

5.2.1 Contributing Scenario (1) controlling environmental exposure for ERC 3

Operational conditions	
Annual site tonnage	99 to/year
Daily amount used at site	450 kg/day
Release times per year	220 days/year
Local freshwater dilution factor	10
Local marine water dilution factor	100
Release fraction to air from process	3.6 %
Release fraction to wastewater from process	0 %
Release fraction to soil from process	0 %
Fraction tonnage to region	100 %
Fraction used at main source	100 %
STP	yes
River flow rate	18000 m³/day
Municipal sewage treatment plant discharge	2000000 L/day
Risk management measures	

According to REACH Regulation (EC) No 1907/2006, as amended by UK REACH Regulations SI 2019/758



Incozol 2

Date of last issue: 03.03.2023 Version 7.2 Print Date 30.04.2024 Revision Date: 30.04.2024

SpERC	UserDefined_CEPE SPERC 2.1b.v1_analogue (User-defined SpERC with release fractions in analogy to the formulation SpERC provided by
	CEPE (CEPE SPERC 2.1b.v1 (Reference: AJN/ajns0319b, Date: 16
	October 2010)) and FEICA (FEICA SPERC 2.1c.v2 (Refer-
	ence:Reference Date February 2013)). For details on these SpERCs and the appropriate risk management measures (RMMs) please refer to the
	corresponding SpERC factsheets published by the associations CEPE and FEICA.)

5.2.2 Contributing Scenario (2) controlling industrial works	er exposure for PROC 2	
Name of contributing scenario	PROC 2 Use in closed, continuous process with occasional controlled exposure	
Product characteristics		
Physical state	liquid	
Concentration in substance	100 %	
Fugacity / Dustiness	low	
Frequency and duration of use		
Duration of activity	> 4 hours (default)	
Frequency of use	5 days / week	
Human factors not influenced by risk management		
Exposed skin surface	480 cm ²	
Other given operational conditions affecting workers ex	xposure	
Location	indoors	
Domain	industrial	
Technical conditions and measures to control dispersion and exposure		
Local exhaust ventilation	no	
Conditions and measures related to personal protection, hygiene and health evaluation		
Protective gloves	Gloves APF 5 80 %	
Respiratory protection	no	

5.2.3 Contributing Scenario (3) controlling industrial worker exposure for PROC 3

Name of contributing scenario	PROC 3 Use in closed batch process (synthesis or formulation)
Product characteristics	
Physical state	liquid
Concentration in substance	100 %
Fugacity / Dustiness	low
Frequency and duration of use	

According to REACH Regulation (EC) No 1907/2006, as amended by UK REACH Regulations SI 2019/758



Incozol 2

Date of last issue: 03.03.2023 Version 7.2 Print Date 30.04.2024

Revision Date: 30.04.2024

Duration of activity	> 4 hours (default)	
Frequency of use	5 days / week	
Human factors not influenced by risk management		
Exposed skin surface	240 cm^2	
Other given operational conditions affecting workers exposure		
Location	indoors	
Domain	industrial	
Technical conditions and measures to control dispersion and exposure		
Local exhaust ventilation	no	
Conditions and measures related to personal protection, hygiene and health evaluation		
Protective gloves	Gloves APF 5 80 %	
Respiratory protection	no	

5.2.4 Contributing Scenario (4) controlling industrial worker exposure for PROC 4

Name of contributing scenario	PROC 4 Use in batch and other process (synthesis) where opportunity for exposure arises	
Product characteristics		
Physical state	liquid	
Concentration in substance	100 %	
Fugacity / Dustiness	low	
Frequency and duration of use		
Duration of activity	> 4 hours (default)	
Frequency of use	5 days / week	
Human factors not influenced by risk management		
Exposed skin surface	480 cm^2	
Other given operational conditions affecting workers exposure		
Location	indoors	
Domain	industrial	
Technical conditions and measures to control dispersion and exposure		
Local exhaust ventilation	no	
Conditions and measures related to personal protection, hygiene and health evaluation		
Protective gloves	Gloves APF 5 80 %	
Respiratory protection	no	
Use of external/measured value inhalation	Inhalation exposure was estimated using ART version 1.5.	

According to REACH Regulation (EC) No 1907/2006, as amended by UK REACH Regulations SI 2019/758



Incozol 2

Date of last issue: 03.03.2023 Version 7.2 Print Date 30.04.2024

Revision Date: 30.04.2024

5.2.5 Contributing Scenario (5) controlling industria	l worker exposure for PROC 5
Name of contributing scenario	PROC 5 Mixing or blending in batch processes (multistage and/or significant contact)
Product characteristics	
Physical state	liquid
Concentration in substance	100 %
Fugacity / Dustiness	low
Frequency and duration of use	
Duration of activity	> 4 hours (default)
Frequency of use	5 days / week
Human factors not influenced by risk manageme	ent
Exposed skin surface	480 cm ²
Other given operational conditions affecting wor	kers exposure
Location	indoors
Domain	industrial
Technical conditions and measures to control dis	spersion and exposure
Local exhaust ventilation	no
Conditions and measures related to personal pro	otection, hygiene and health evaluation
Protective gloves	Gloves APF 5 80 %
Respiratory protection	no
Use of external/measured value inhalation	Inhalation exposure was estimated using ART version 1.5.

5.2.6 Contributing Scenario (6) controlling industrial worker exposure for PROC 8A

Name of contributing scenario	PROC 8a Transfer of chemicals from/to vessels/ large containers at non dedicated facilities	
Product characteristics		
Physical state	liquid	
Concentration in substance	100 %	
Fugacity / Dustiness	low	
Frequency and duration of use		
Duration of activity	> 4 hours (default)	
Frequency of use	5 days / week	
Human factors not influenced by risk management		
Exposed skin surface	960 cm ²	

According to REACH Regulation (EC) No 1907/2006, as amended by UK REACH Regulations SI 2019/758



Incozol 2

Date of last issue: 03.03.2023 Version 7.2 Print Date 30.04.2024

Revision Date: 30.04.2024

Other given operational conditions affecting workers exposure		
Location	indoors	
Domain	industrial	
Technical conditions and measures to control dispersion and exposure		
Local exhaust ventilation	no	
Conditions and measures related to personal protection, hygiene and health evaluation		
Protective gloves	Gloves APF 5 80 %	
Respiratory protection	no	
Use of external/measured value inhalation	Inhalation exposure was estimated using ART version 1.5.	

5.2.7 Contributing Scenario (7) controlling industrial worker exposure for PROC 8B

Name of contributing scenario	PROC 8b Transfer of chemicals from/to vessels/ large containers at dedicated facilities
Product characteristics	
Physical state	liquid
Concentration in substance	100 %
Fugacity / Dustiness	low
Frequency and duration of use	
Duration of activity	> 4 hours (default)
Frequency of use	5 days / week
Human factors not influenced by risk managem	ent
Exposed skin surface	960 cm ²
Other given operational conditions affecting wo	rkers exposure
Location	indoors
Domain	industrial
Technical conditions and measures to control di	spersion and exposure
Local exhaust ventilation	no
Conditions and measures related to personal pro	otection, hygiene and health evaluation
Protective gloves	Gloves APF 5 80 %
Respiratory protection	no
Use of external/measured value inhalation	Inhalation exposure was estimated using ART version 1.5.

5.2.8 Contributing Scenario (8) controlling industrial worker exposure for PROC 9

<u> </u>	
Name of contributing scenario	PROC 9 Transfer of chemicals into small containers (dedicated filling
	line)

According to REACH Regulation (EC) No 1907/2006, as amended by UK REACH Regulations SI 2019/758



Incozol 2

Date of last issue: 03.03.2023 Version 7.2 Print Date 30.04.2024

Revision Date: 30.04.2024

Product characteristics				
Physical state	liquid			
Concentration in substance	100 %			
Fugacity / Dustiness	low			
Frequency and duration of use				
Duration of activity	> 4 hours (default)			
Frequency of use	5 days / week			
Human factors not influenced by risk management				
Exposed skin surface	480 cm^2			
Other given operational conditions affecting workers ex	posure			
Location	indoors			
Domain	industrial			
Technical conditions and measures to control dispersion	and exposure			
Local exhaust ventilation	no			
Conditions and measures related to personal protection	, hygiene and health evaluation			
Protective gloves	Gloves APF 5 80 %			
Respiratory protection	no			
Use of external/measured value inhalation	Inhalation exposure was estimated using ART version 1.5.			

5.3 Exposure estimation

5.3.1 Contributing Scenario (1) controlling environmental exposure for ERC3 *Formulation of polymer preparations*

The quantitative risk characterisation for this environmental exposure has been calculated using EasyTRA.

The environmental exposure calculation per compartment is based on the algorithms of the EU TGD 2003 Risk Assessment Spreadsheet Model 1.24a.

5.3.1.1 Aquatic compartment (including sediment)

Compartments	PEC	PNEC	RCR = PEC/PNEC	MSafe kg/d
Freshwater	6.41E-8 mg/L	0.0064 mg/L	0.00001	4.49E7
Freshwater sediment	2.51E-7 mg/kg _{dwt}	1.047 mg/kg _{dwt}	2.40E-7	1.88E9
Marine water	5.91E-9 mg/L	0.00064 mg/L	9.24E-6	4.87E7
Marine water sediment	2.31E-8 mg/kg _{dwt}	0.1047 mg/kg _{dwt}	2.21E-7	2.04E9

According to REACH Regulation (EC) No 1907/2006, as amended by UK REACH Regulations SI 2019/758



Incozol 2

Revision Date: 30.04.2024

5.3.1.2 Terrestrial compartment

Compartments	PEC	PNEC	RCR = PEC/PNEC	MSafe kg/d
Agricultural soil	0.000076 mg/kg _{dwt}	0.3029 mg/kg _{dwt}	0.000251	1.78E6

5.3.1.3 Microbiological activity in sewage treatment systems

Compartments	PEC	PNEC	RCR = PEC/PNEC	MSafe kg/d
STP	0 mg/L	18 mg/L	0	∞

5.3.2 Contributing Scenario (2) controlling industrial worker exposure for PROC 2 Formulation of polymer preparations

The quantitative risk characterisation for this worker exposure has been calculated by EasyTRA.

The following table shows the exposure estimations via the dermal and inhalatory route together with the total exposure of workers over all routes.

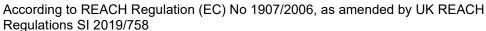
Route	Exposure concentration (EC)	DNEL	Risk characterisation ratio = EC/DNEL
dermal, longterm systemic	0.274286 mg/kg _{bw} /day	16.7 mg/kg _{bw} /day	0.016424
inhalation, longterm systemic	9.474 mg/m ³	29.4 mg/m ³	0.322251
Combined routes	1.628 mg/kg _{bw} /day	-	0.338675

5.3.3 Contributing Scenario (3) controlling industrial worker exposure for PROC 3 Formulation of polymer preparations

The quantitative risk characterisation for this worker exposure has been calculated by EasyTRA.

The following table shows the exposure estimations via the dermal and inhalatory route together with the total exposure of workers over all routes.

Route	Exposure concentration (EC)		Risk characterisation ratio = EC/DNEL
dermal, longterm systemic	0.137143 mg/kg _{bw} /day	16.7 mg/kg _{bw} /day	0.008212
inhalation, longterm systemic	28.423 mg/m ³	29.4 mg/m ³	0.966752





Incozol 2

Date of last issue: 03.03.2023 Version 7.2 Print Date 30.04.2024

Revision Date: 30.04.2024

Route	Exposure concentration (EC)		Risk characterisation ratio = EC/DNEL
Combined routes	4.198 mg/kg _{bw} /day	-	0.974964

5.3.4 Contributing Scenario (4) controlling industrial worker exposure for PROC 4 *Formulation of polymer preparations*

The quantitative risk characterisation for this worker exposure has been calculated by EasyTRA.

The following table shows the exposure estimations via the dermal and inhalatory route together with the total exposure of workers over all routes.

Route	Exposure concentration (EC)	DNEL	Risk characterisation ratio = EC/DNEL
dermal, longterm systemic	1.371 mg/kg _{bw} /day	16.7 mg/kg _{bw} /day	0.082121
inhalation, longterm systemic (measured / external: Inhalation exposure was estimated using ART version 1.5.)	0.200 mg/m ³	29.4 mg/m ³	0.006803
Combined routes	1.4 mg/kg _{bw} /day	-	0.088924

5.3.5 Contributing Scenario (5) controlling industrial worker exposure for PROC 5 *Formulation of polymer preparations*

The quantitative risk characterisation for this worker exposure has been calculated by EasyTRA.

The following table shows the exposure estimations via the dermal and inhalatory route together with the total exposure of workers over all routes.

Route	Exposure concentration (EC)	DNEL	Risk characterisation ratio = EC/DNEL
dermal, longterm systemic	2.743 mg/kg _{bw} /day	16.7 mg/kg _{bw} /day	0.164243
inhalation, longterm systemic (measured / external: Inhalation exposure was estimated using ART version 1.5.)	2 mg/m³	29.4 mg/m ³	0.068027
Combined routes	3.029 mg/kg _{bw} /day	-	0.23227

5.3.6 Contributing Scenario (6) controlling industrial worker exposure for PROC 8A Formulation of polymer preparations

The quantitative risk characterisation for this worker exposure has been calculated by EasyTRA.

According to REACH Regulation (EC) No 1907/2006, as amended by UK REACH Regulations SI 2019/758



Incozol 2

Revision Date: 30.04.2024

The following table shows the exposure estimations via the dermal and inhalatory route together with the total exposure of workers over all routes.

Route	Exposure concentration (EC)	DNEL	Risk characterisation ratio = EC/DNEL
dermal, longterm systemic	2.743 mg/kg _{bw} /day	16.7 mg/kg _{bw} /day	0.164243
inhalation, longterm systemic (measured / external: Inhalation exposure was estimated using ART version 1.5.)	4.5 mg/m ³	29.4 mg/m ³	0.153061
Combined routes	3.386 mg/kg _{bw} /day	-	0.317304

5.3.7 Contributing Scenario (7) controlling industrial worker exposure for PROC 8B Formulation of polymer preparations

The quantitative risk characterisation for this worker exposure has been calculated by EasyTRA.

The following table shows the exposure estimations via the dermal and inhalatory route together with the total exposure of workers over all routes.

Route	Exposure concentration (EC)	DNEL	Risk characterisation ratio = EC/DNEL
dermal, longterm systemic	2.743 mg/kg _{bw} /day	16.7 mg/kg _{bw} /day	0.164243
inhalation, longterm systemic (measured / external: Inhalation exposure was estimated using ART version 1.5.)	0.460 mg/m ³	29.4 mg/m ³	0.015646
Combined routes	2.809 mg/kg _{bw} /day	-	0.179889

5.3.8 Contributing Scenario (8) controlling industrial worker exposure for PROC 9 Formulation of polymer preparations

The quantitative risk characterisation for this worker exposure has been calculated by EasyTRA.

The following table shows the exposure estimations via the dermal and inhalatory route together with the total exposure of workers over all routes.

Route	Exposure concentration (EC)	DNEL	Risk characterisation ratio = EC/DNEL
dermal, longterm systemic	1.371 mg/kg _{bw} /day	16.7 mg/kg _{bw} /day	0.082121
inhalation, longterm systemic (measured / external: Inhalation exposure was estimated		29.4 mg/m ³	0.015646

According to REACH Regulation (EC) No 1907/2006, as amended by UK REACH Regulations SI 2019/758



Incozol 2

Date of last issue: 03.03.2023 Version 7.2 Print Date 30.04.2024

Revision Date: 30.04.2024

Route	Exposure concentration (EC)	DNEL	Risk characterisation ratio = EC/DNEL
using ART version 1.5.)			
Combined routes	1.437 mg/kg _{bw} /day	-	0.097768

6.1 Scenario 5: Industrial application of sealants and adhesives (5)

This scenario is described by the following combinations of use descriptors. The corresponding contributing scenarios are described in the respective subchapters.

Description of ES 5

Description of ES 3	
Free short title	Industrial application of sealants and adhesives (5)
Systematic title based on use descriptor	ERC 5; PROC 5, 7, 8B, 10, 14
Name of constributing environmental scenario and corresponding ERC	ERC 5 Industrial use resulting in inclusion into or onto a matrix
Name(s) of contributing worker scenarios and corresponding PROCs	PROC 5 - Mixing or blending in batch processes (multistage and/or significant contact)
	PROC 7 - Industrial spraying
	PROC 7 - Industrial spraying
	PROC 8b - Transfer of chemicals from/to vessels/ large containers at dedicated facilities
	PROC 10 - Roller application or brushing
	PROC 14 - Production of preparations or articles by tabletting, compression, extrusion, pelletisation

6.2 Conditions of use affecting exposure

6.2.1 Contributing Scenario (1) controlling environmental exposure for ERC 5

Operational conditions	
Annual site tonnage	99 to/year
Daily amount used at site	450 kg/day
Release times per year	220 days/year
Local freshwater dilution factor	10
Local marine water dilution factor	100
Release fraction to air from process	1.7 %
Release fraction to wastewater from process	0 %
Release fraction to soil from process	0 %

According to REACH Regulation (EC) No 1907/2006, as amended by UK REACH Regulations SI 2019/758



Incozol 2


Fraction tonnage to region	100 %
Fraction used at main source	100 %
STP	yes
River flow rate	18000 m ³ /day
Municipal sewage treatment plant discharge	2000000 L/day
Risk management measures	
SpERC	FEICA SPERC 5.1b.v1 - FEICA - Industrial Use of Substances other than Solvents in Transportation (Automotive/aircraft/rail vehicles) / industrial Building Construction Adhesives

6.2.2 Contributing Scenario (2) controlling industrial worker exposure for PROC 5

Name of contributing scenario	PROC 5 Mixing or blending in batch processes (multistage and/or significant contact)	
Product characteristics	<u> </u>	
Physical state	liquid	
Concentration in substance	20 %, concentration has been considered linearly (justification: Limit the substance in product to (%): 20)	
Fugacity / Dustiness	low	
Frequency and duration of use	<u> </u>	
Duration of activity	> 4 hours (default)	
Frequency of use	5 days / week	
Human factors not influenced by risk management		
Exposed skin surface	480 cm^2	
Other given operational conditions affecting world	kers exposure	
Location	indoors	
Domain	industrial	
Technical conditions and measures to control dis	persion and exposure	
Local exhaust ventilation	no	
Conditions and measures related to personal protection, hygiene and health evaluation		
Protective gloves	No	
Respiratory protection	no	

6.2.3 Contributing Scenario (3) controlling industrial worker exposure for PROC 7

Name of contributing scenario	PROC 7 Industrial spraying
Product characteristics	
Physical state	liquid





Incozol 2

Concentration in substance	20 %, concentration has been considered linearly (justification: Limit the substance in product to (%): 20)	
Fugacity / Dustiness	low	
Frequency and duration of use		
Duration of activity	1 - 4 hours	
Frequency of use	5 days / week	
Human factors not influenced by risk management		
Exposed skin surface	1,500 cm ²	
Other given operational conditions affecting workers exposure		
Location	indoors	
Domain	industrial	
Technical conditions and measures to control dispersion and exposure		
Local exhaust ventilation	yes (inhalation 95 %)	
Conditions and measures related to personal protection, hygiene and health evaluation		
Protective gloves	No	
Respiratory protection	no	

6.2.4 Contributing Scenario (4) controlling industrial worker exposure for PROC 7

Name of contributing scenario	PROC 7 Industrial spraying	
Product characteristics		
Physical state	liquid	
Concentration in substance	20 %, concentration has been considered linearly (justification: Limit the substance in product to (%): 20)	
Fugacity / Dustiness	low	
Frequency and duration of use		
Duration of activity	1 - 4 hours	
Frequency of use	5 days / week	
Human factors not influenced by risk management		
Exposed skin surface	1,500 cm ²	
Other given operational conditions affecting workers exposure		
Location	indoors	
Domain	industrial	
Technical conditions and measures to control dispersion and exposure		
Local exhaust ventilation	no	
Conditions and measures related to personal protection, hygiene and health evaluation		
Ot OD 00000000000	F0 / 440	

According to REACH Regulation (EC) No 1907/2006, as amended by UK REACH Regulations SI 2019/758



Incozol 2

Date of last issue: 03.03.2023 Version 7.2 Print Date 30.04.2024 Revision Date: 30.04.2024

Protective gloves	No
Respiratory protection	90 %

er exposure for PROC 8B		
PROC 8b Transfer of chemicals from/to vessels/ large containers a dedicated facilities		
liquid		
20 %, concentration has been considered linearly (justification: Limit the substance in product to (%): 20)		
low		
> 4 hours (default)		
5 days / week		
960 cm ²		
exposure		
indoors		
industrial		
on and exposure		
no		
Conditions and measures related to personal protection, hygiene and health evaluation		
No		
no		

6.2.6 Contributing Scenario (6) controlling industrial worker exposure for PROC 10

Name of contributing scenario	PROC 10 Roller application or brushing	
Product characteristics		
Physical state	liquid	
Concentration in substance	20 %, concentration has been considered linearly (justification: Limit the substance in product to (%): 20)	
Fugacity / Dustiness	low	
Frequency and duration of use		
Duration of activity	> 4 hours (default)	
Frequency of use	5 days / week	
Human factors not influenced by risk management		

According to REACH Regulation (EC) No 1907/2006, as amended by UK REACH Regulations SI 2019/758



Incozol 2

Date of last issue: 03.03.2023 Version 7.2 Print Date 30.04.2024

Revision Date: 30.04.2024

Exposed skin surface	960 cm ²	
Other given operational conditions affecting workers exposure		
Location	indoors	
Domain	industrial	
Technical conditions and measures to control dispersion and exposure		
Local exhaust ventilation	no	
Conditions and measures related to personal protection, hygiene and health evaluation		
Protective gloves	No	
Respiratory protection	no	
Use of external/measured value inhalation	Inhalation exposure was estimated using ART version 1.5.	

6.2.7 Contributing Scenario (7) controlling industrial worker exposure for PROC 14

Name of contributing scenario	PROC 14 Production of preparations or articles by tabletting, compression, extrusion, pelletisation	
Product characteristics		
Physical state	liquid	
Concentration in substance	20 %, concentration has been considered linearly (justification: Limit the substance in product to (%): 20)	
Fugacity / Dustiness	low	
Frequency and duration of use		
Duration of activity	> 4 hours (default)	
Frequency of use	5 days / week	
Human factors not influenced by risk man	agement	
Exposed skin surface	surface 480 cm^2	
Other given operational conditions affecting	ng workers exposure	
Location	indoors	
Domain	industrial	
Technical conditions and measures to cont	rol dispersion and exposure	
Local exhaust ventilation	no	
Conditions and measures related to person	nal protection, hygiene and health evaluation	
Protective gloves	No	
Respiratory protection	no	

6.3 Exposure estimation

According to REACH Regulation (EC) No 1907/2006, as amended by UK REACH Regulations SI 2019/758



Incozol 2

Date of last issue: 03.03.2023 Version 7.2 Print Date 30.04.2024

Revision Date: 30.04.2024

6.3.1 Contributing Scenario (1) controlling environmental exposure for ERC5 *Industrial application of sealants and adhesives*

The quantitative risk characterisation for this environmental exposure has been calculated using EasyTRA.

The environmental exposure calculation per compartment is based on the algorithms of the EU TGD 2003 Risk Assessment Spreadsheet Model 1.24a.

6.3.1.1 Aquatic compartment (including sediment)

Compartments	PEC	PNEC	RCR = PEC/PNEC	MSafe kg/d
Freshwater	6.41E-8 mg/L	0.0064 mg/L	0.00001	4.49E7
Freshwater sediment	2.51E-7 mg/kg _{dwt}	1.047 mg/kg _{dwt}	2.40E-7	1.88E9
Marine water	5.91E-9 mg/L	0.00064 mg/L	9.24E-6	4.87E7
Marine water sediment	2.31E-8 mg/kg _{dwt}	0.1047 mg/kg _{dwt}	2.21E-7	2.04E9

6.3.1.2 Terrestrial compartment

Compartments	PEC	PNEC	RCR = PEC/PNEC	MSafe kg/d
Agricultural soil	0.000036 mg/kg _{dwt}	0.3029 mg/kg _{dwt}	0.000118	3.76E6

6.3.1.3 Microbiological activity in sewage treatment systems

Compartments	PEC	PNEC	RCR = PEC/PNEC	MSafe kg/d
STP	0 mg/L	18 mg/L	0	8

6.3.2 Contributing Scenario (2) controlling industrial worker exposure for PROC 5 *Industrial application of sealants and adhesives*

The quantitative risk characterisation for this worker exposure has been calculated by EasyTRA.

The following table shows the exposure estimations via the dermal and inhalatory route together with the total exposure of workers over all routes.

Route	Exposure concentration (EC)	DNEL	Risk characterisation ratio = EC/DNEL
dermal, longterm systemic	2.743 mg/kg _{bw} /day	16.7 mg/kg _{bw} /day	0.164243
inhalation, longterm systemic	9.474 mg/m ³	29.4 mg/m ³	0.322251

According to REACH Regulation (EC) No 1907/2006, as amended by UK REACH Regulations SI 2019/758



Incozol 2

Date of last issue: 03.03.2023 Version 7.2 Print Date 30.04.2024

Revision Date: 30.04.2024

Route	Exposure concentration (EC)		Risk characterisation ratio = EC/DNEL
Combined routes	4.096 mg/kg _{bw} /day	-	0.486494

6.3.3 Contributing Scenario (3) controlling industrial worker exposure for PROC 7 *Industrial application of sealants and adhesives*

The quantitative risk characterisation for this worker exposure has been calculated by EasyTRA.

The following table shows the exposure estimations via the dermal and inhalatory route together with the total exposure of workers over all routes.

Route	Exposure concentration (EC)	DNEL	Risk characterisation ratio = EC/DNEL
dermal, longterm systemic	8.571 mg/kg _{bw} /day	16.7 mg/kg _{bw} /day	0.513259
inhalation, longterm systemic	5.685 mg/m ³	29.4 mg/m ³	0.19335
Combined routes	9.384 mg/kg _{bw} /day	-	0.70661

6.3.4 Contributing Scenario (4) controlling industrial worker exposure for PROC 7 *Industrial application of sealants and adhesives*

The quantitative risk characterisation for this worker exposure has been calculated by EasyTRA.

The following table shows the exposure estimations via the dermal and inhalatory route together with the total exposure of workers over all routes.

Route	Exposure concentration (EC)	DNEL	Risk characterisation ratio = EC/DNEL
dermal, longterm systemic	8.571 mg/kg _{bw} /day	16.7 mg/kg _{bw} /day	0.513259
inhalation, longterm systemic	11.369 mg/m³	29.4 mg/m ³	0.386701
Combined routes	10.196 mg/kg _{bw} /day	-	0.89996

6.3.5 Contributing Scenario (5) controlling industrial worker exposure for PROC 8B *Industrial application of sealants and adhesives*

The quantitative risk characterisation for this worker exposure has been calculated by EasyTRA.

The following table shows the exposure estimations via the dermal and inhalatory route together with the total exposure of workers over all routes.

According to REACH Regulation (EC) No 1907/2006, as amended by UK REACH Regulations SI 2019/758



Incozol 2

Date of last issue: 03.03.2023 Version 7.2 Print Date 30.04.2024

Revision Date: 30.04.2024

Route	Exposure concentration (EC)	DNEL	Risk characterisation ratio = EC/DNEL
dermal, longterm systemic	2.743 mg/kg _{bw} /day	16.7 mg/kg _{bw} /day	0.164243
inhalation, longterm systemic	9.474 mg/m ³	29.4 mg/m ³	0.322251
Combined routes	4.096 mg/kg _{bw} /day	-	0.486494

6.3.6 Contributing Scenario (6) controlling industrial worker exposure for PROC 10 *Industrial application of sealants and adhesives*

The quantitative risk characterisation for this worker exposure has been calculated by EasyTRA.

The following table shows the exposure estimations via the dermal and inhalatory route together with the total exposure of workers over all routes.

Route	Exposure concentration (EC)	DNEL	Risk characterisation ratio = EC/DNEL
dermal, longterm systemic	5.486 mg/kg _{bw} /day	16.7 mg/kg _{bw} /day	0.328486
inhalation, longterm systemic (measured / external: Inhalation exposure was estimated using ART version 1.5.)	0.310 mg/m ³	29.4 mg/m ³	0.010544
Combined routes	5.53 mg/kg _{bw} /day	-	0.33903

6.3.7 Contributing Scenario (7) controlling industrial worker exposure for PROC 14 *Industrial application of sealants and adhesives*

The quantitative risk characterisation for this worker exposure has been calculated by EasyTRA.

The following table shows the exposure estimations via the dermal and inhalatory route together with the total exposure of workers over all routes.

Route	Exposure concentration (EC)	DNEL	Risk characterisation ratio = EC/DNEL
dermal, longterm systemic	0.685714 mg/kg _{bw} /day	16.7 mg/kg _{bw} /day	0.041061
inhalation, longterm systemic	9.474 mg/m³	29.4 mg/m ³	0.322251
Combined routes	2.039 mg/kg _{bw} /day	-	0.363311

7.1 Scenario 6: Industrial application of coatings and fillers (6)

This scenario is described by the following combinations of use descriptors. The corresponding contributing scenari-

According to REACH Regulation (EC) No 1907/2006, as amended by UK REACH Regulations SI 2019/758



Incozol 2

Date of last issue: 03.03.2023 Version 7.2 Print Date 30.04.2024 Revision Date: 30.04.2024

os are described in the respective subchapters.

Description of ES 6	
Free short title	Industrial application of coatings and fillers (6)
Systematic title based on use descriptor	ERC 5; PROC 5, 7, 8B, 10, 13
Name of constributing environmental scenario and corresponding ERC	ERC 5 Industrial use resulting in inclusion into or onto a matrix
Name(s) of contributing worker scenarios and corresponding PROCs	PROC 5 - Mixing or blending in batch processes (multistage and/or significant contact) PROC 7 - Industrial spraying
	PROC 7 - Industrial spraying PROC 8b - Transfer of chemicals from/to vessels/ large containers at
	dedicated facilities PROC 10 - Roller application or brushing PROC 13 - Treatment of articles by dipping and pouring

7.2 Conditions of use affecting exposure

7.2.1 Contributing Scenario (1) controlling environmental exposure for ERC 5

Operational conditions			
Annual site tonnage	99 to/year		
Daily amount used at site	440 kg/day		
Release times per year	225 days/year		
Local freshwater dilution factor	10		
Local marine water dilution factor	100		
Release fraction to air from process 2 %			
elease fraction to wastewater from process 0 %			
Release fraction to soil from process	0 %		
Fraction tonnage to region 100 %			
Fraction used at main source 100 %			
STP	yes		
River flow rate 18000 m³/day			
Municipal sewage treatment plant discharge 2000000 L/day			
Risk management measures			
SpERC	CEPE SPERC 5.1a.v1 - CEPE - application - industrial - spraying - indoor use - solids		

According to REACH Regulation (EC) No 1907/2006, as amended by UK REACH Regulations SI 2019/758



Incozol 2

Date of last issue: 03.03.2023 Version 7.2 Print Date 30.04.2024

Revision Date: 30.04.2024

7.2.2 Contributing Scenario (2) controlling industrial	worker exposure for PROC 5		
Name of contributing scenario	PROC 5 Mixing or blending in batch processes (multistage and/or significant contact)		
Product characteristics			
Physical state	liquid		
Concentration in substance	20 %, concentration has been considered linearly (justification: Limit the substance in product to (%): 20)		
Fugacity / Dustiness	low		
Frequency and duration of use			
Duration of activity	> 4 hours (default)		
Frequency of use	5 days / week		
Human factors not influenced by risk managemen	nt		
Exposed skin surface	480 cm ²		
Other given operational conditions affecting work	ers exposure		
Location	indoors		
Domain	industrial		
Technical conditions and measures to control disp	ersion and exposure		
Local exhaust ventilation	no		
Conditions and measures related to personal prote	ection, hygiene and health evaluation		
Protective gloves	No		
Respiratory protection	no		

7.2.3 Contributing Scenario (3) controlling industrial worker exposure for PROC 7

Name of contributing scenario	PROC 7 Industrial spraying			
Product characteristics				
Physical state liquid				
Concentration in substance	20 %, concentration has been considered linearly (justification: Limit the substance in product to (%): 20)			
Fugacity / Dustiness	low			
Frequency and duration of use				
Duration of activity 1 - 4 hours				
Frequency of use	ency of use 5 days / week			
Human factors not influenced by risk management				
Exposed skin surface 1,500 cm ²				
Other given operational conditions affecting workers exposure				

According to REACH Regulation (EC) No 1907/2006, as amended by UK REACH Regulations SI 2019/758



Incozol 2

Date of last issue: 03.03.2023 Version 7.2 Print Date 30.04.2024

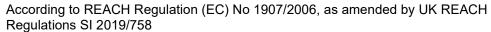
Revision Date: 30.04.2024

Location indoors			
Domain	industrial		
Technical conditions and measures to control dispersion and exposure			
Local exhaust ventilation yes (inhalation 95 %)			
Conditions and measures related to personal protection, hygiene and health evaluation			
Protective gloves	No		
Respiratory protection	no		

7.2.4 Contributing Scenario (4) controlling indus	strial worker exposure for PROC 7				
Name of contributing scenario	buting scenario PROC 7 Industrial spraying				
Product characteristics					
Physical state	liquid				
Concentration in substance	20 %, concentration has been considered linearly (justification: Limit the substance in product to (%): 20)				
Fugacity / Dustiness	low				
Frequency and duration of use					
Duration of activity	1 - 4 hours				
Frequency of use	5 days / week				
Human factors not influenced by risk manag	ement				
Exposed skin surface	$1,500 \text{ cm}^2$				
Other given operational conditions affecting	workers exposure				
Location indoors					
Domain	industrial				
Technical conditions and measures to control	dispersion and exposure				
ocal exhaust ventilation no					
Conditions and measures related to personal	protection, hygiene and health evaluation				
Protective gloves	No				
Respiratory protection	y protection 90 %				

7.2.5 Contributing Scenario (5) controlling industrial worker exposure for PROC 8B

Name of contributing scenario	PROC 8b Transfer of chemicals from/to vessels/ large containers at dedicated facilities	
Product characteristics		
Physical state	liquid	
Concentration in substance	20 %, concentration has been considered linearly (justification: Limit the substance in product to (%): 20)	





Incozol 2

Date of last issue: 03.03.2023 Version 7.2 Print Date 30.04.2024

Revision Date: 30.04.2024

Fugacity / Dustiness	low		
Frequency and duration of use			
Duration of activity	> 4 hours (default)		
Frequency of use	5 days / week		
Human factors not influenced by risk management			
xposed skin surface 960 cm ²			
Other given operational conditions affecting workers exposure			
Location	indoors		
Domain	industrial		
Technical conditions and measures to control dispersion and exposure			
Local exhaust ventilation no			
Conditions and measures related to personal protection, hygiene and health evaluation			
Protective gloves	No		
Respiratory protection	no		

7.2.6 Contributing Scenario (6) controlling industrial worker exposure for PROC 10

Name of contributing scenario	PROC 10 Roller application or brushing			
Product characteristics				
Physical state	liquid			
Concentration in substance	20 %, concentration has been considered linearly (justification: Limit the substance in product to (%): 20)			
Fugacity / Dustiness	low			
Frequency and duration of use				
Duration of activity	> 4 hours (default)			
Frequency of use	5 days / week			
Human factors not influenced by risk management				
Exposed skin surface	960 cm ²			
Other given operational conditions affecting workers exposure				
Location	indoors			
Domain	industrial			
Technical conditions and measures to control dispersion and exposure				
ocal exhaust ventilation no				
Conditions and measures related to personal protection, hygiene and health evaluation				
Protective gloves No				

According to REACH Regulation (EC) No 1907/2006, as amended by UK REACH Regulations SI 2019/758



Incozol 2

Date of last issue: 03.03.2023 Print Date 30.04.2024 Version 7.2

Revision Date: 30.04.2024

Respiratory protection	no
Use of external/measured value inhalation	Inhalation exposure was estimated using ART version 1.5.

Name of contributing scenario	PROC 13 Treatment of articles by dipping and pouring		
Product characteristics			
Physical state	liquid		
Concentration in substance	20 %, concentration has been considered linearly (justification: Limit the substance in product to (%): 20)		
Fugacity / Dustiness	low		
Frequency and duration of use			
Duration of activity	> 4 hours (default)		
Frequency of use	5 days / week		
Human factors not influenced by risk man	nagement		
Exposed skin surface	480 cm ²		
Other given operational conditions affection	ng workers exposure		
Location indoors			
Domain	industrial		
Technical conditions and measures to cont	trol dispersion and exposure		
Local exhaust ventilation	cal exhaust ventilation no		
Conditions and measures related to person	nal protection, hygiene and health evaluation		
Protective gloves	No		
Respiratory protection	no		

7.3 Exposure estimation

7.3.1 Contributing Scenario (1) controlling environmental exposure for ERC5 Industrial application of coatings and fillers

The quantitative risk characterisation for this environmental exposure has been calculated using EasyTRA.

The environmental exposure calculation per compartment is based on the algorithms of the EU TGD 2003 Risk Assessment Spreadsheet Model 1.24a.

7.3.1.1 Aquatic compartment (including sediment)

Compartments	PEC	PNEC	RCR = PEC/PNEC	MSafe kg/d
Freshwater	6.41E-8 mg/L	0.0064 mg/L	0.00001	4.39E7

According to REACH Regulation (EC) No 1907/2006, as amended by UK REACH Regulations SI 2019/758



Incozol 2

Revision Date: 30.04.2024

Compartments	PEC	PNEC	RCR = PEC/PNEC	MSafe kg/d
Freshwater sediment	2.51E-7 mg/kg _{dwt}	1.047 mg/kg _{dwt}	2.40E-7	1.84E9
Marine water	5.91E-9 mg/L	0.00064 mg/L	9.24E-6	4.76E7
Marine water sediment	2.31E-8 mg/kg _{dwt}	0.1047 mg/kg _{dwt}	2.21E-7	1.99E9

7.3.1.2 Terrestrial compartment

Compartments	PEC	PNEC	RCR = PEC/PNEC	MSafe kg/d
Agricultural soil	0.000042 mg/kg _{dwt}	0.3029 mg/kg _{dwt}	0.000139	3.13E6

7.3.1.3 Microbiological activity in sewage treatment systems

Compartments	PEC	PNEC	RCR = PEC/PNEC	MSafe kg/d
STP	0 mg/L	18 mg/L	0	∞

7.3.2 Contributing Scenario (2) controlling industrial worker exposure for PROC 5 *Industrial application of coatings and fillers*

The quantitative risk characterisation for this worker exposure has been calculated by EasyTRA.

The following table shows the exposure estimations via the dermal and inhalatory route together with the total exposure of workers over all routes.

Route	Exposure concentration (EC)	DNEL	Risk characterisation ratio = EC/DNEL
dermal, longterm systemic	2.743 mg/kg _{bw} /day	16.7 mg/kg _{bw} /day	0.164243
inhalation, longterm systemic	9.474 mg/m ³	29.4 mg/m ³	0.322251
Combined routes	4.096 mg/kg _{bw} /day	-	0.486494

7.3.3 Contributing Scenario (3) controlling industrial worker exposure for PROC 7 *Industrial application of coatings and fillers*

The quantitative risk characterisation for this worker exposure has been calculated by EasyTRA.

The following table shows the exposure estimations via the dermal and inhalatory route together with the total expo-

According to REACH Regulation (EC) No 1907/2006, as amended by UK REACH Regulations SI 2019/758



Incozol 2

Date of last issue: 03.03.2023 Version 7.2 Print Date 30.04.2024

Revision Date: 30.04.2024

sure of workers over all routes.

Route	Exposure concentration (EC)		Risk characterisation ratio = EC/DNEL
dermal, longterm systemic	8.571 mg/kg _{bw} /day	16.7 mg/kg _{bw} /day	0.513259
inhalation, longterm systemic	5.685 mg/m ³	29.4 mg/m ³	0.19335
Combined routes	9.384 mg/kg _{bw} /day	-	0.70661

7.3.4 Contributing Scenario (4) controlling industrial worker exposure for PROC 7 *Industrial application of coatings and fillers*

The quantitative risk characterisation for this worker exposure has been calculated by EasyTRA.

The following table shows the exposure estimations via the dermal and inhalatory route together with the total exposure of workers over all routes.

Route	Exposure concentration (EC)	DNEL	Risk characterisation ratio = EC/DNEL
dermal, longterm systemic	8.571 mg/kg _{bw} /day	16.7 mg/kg _{bw} /day	0.513259
inhalation, longterm systemic	11.369 mg/m ³	29.4 mg/m ³	0.386701
Combined routes	10.196 mg/kg _{bw} /day	-	0.89996

7.3.5 Contributing Scenario (5) controlling industrial worker exposure for PROC 8B *Industrial application of coatings and fillers*

The quantitative risk characterisation for this worker exposure has been calculated by EasyTRA.

The following table shows the exposure estimations via the dermal and inhalatory route together with the total exposure of workers over all routes.

Route	Exposure concentration (EC)	DNEL	Risk characterisation ratio = EC/DNEL
dermal, longterm systemic	2.743 mg/kg _{bw} /day	16.7 mg/kg _{bw} /day	0.164243
inhalation, longterm systemic	9.474 mg/m³	29.4 mg/m ³	0.322251
Combined routes	4.096 mg/kg _{bw} /day	-	0.486494

7.3.6 Contributing Scenario (6) controlling industrial worker exposure for PROC 10 *Industrial application of coatings and fillers*

According to REACH Regulation (EC) No 1907/2006, as amended by UK REACH Regulations SI 2019/758



Incozol 2

Date of last issue: 03.03.2023 Version 7.2 Print Date 30.04.2024

Revision Date: 30.04.2024

The quantitative risk characterisation for this worker exposure has been calculated by EasyTRA.

The following table shows the exposure estimations via the dermal and inhalatory route together with the total exposure of workers over all routes.

Route	Exposure concentration (EC)	DNEL	Risk characterisation ratio = EC/DNEL
dermal, longterm systemic	5.486 mg/kg _{bw} /day	16.7 mg/kg _{bw} /day	0.328486
inhalation, longterm systemic (measured / external: Inhalation exposure was estimated using ART version 1.5.)	0.310 mg/m ³	29.4 mg/m ³	0.010544
Combined routes	5.53 mg/kg _{bw} /day	-	0.33903

7.3.7 Contributing Scenario (7) controlling industrial worker exposure for PROC 13 *Industrial application of coatings and fillers*

The quantitative risk characterisation for this worker exposure has been calculated by EasyTRA.

The following table shows the exposure estimations via the dermal and inhalatory route together with the total exposure of workers over all routes.

Route	Exposure concentration (EC)	DNEL	Risk characterisation ratio = EC/DNEL
dermal, longterm systemic	2.743 mg/kg _{bw} /day	16.7 mg/kg _{bw} /day	0.164243
inhalation, longterm systemic	18.948 mg/m³	29.4 mg/m ³	0.644501
Combined routes	5.45 mg/kg _{bw} /day	-	0.808744

8.1 Scenario 7: Professional application of sealants and adhesives (indoor) (7)

This scenario is described by the following combinations of use descriptors. The corresponding contributing scenarios are described in the respective subchapters.

Description of ES 7

Free short title	Professional application of sealants and adhesives (indoor) (7)
Systematic title based on use descriptor	ERC 8C; PROC 5, 8A, 10, 11, 14
Name of constributing environmental scenario and corresponding ERC	ERC 8c Wide dispersive indoor use resulting in inclusion into or onto a matrix

According to REACH Regulation (EC) No 1907/2006, as amended by UK REACH Regulations SI 2019/758



Incozol 2

Date of last issue: 03.03.2023 Version 7.2 Print Date 30.04.2024

Revision Date: 30.04.2024

Name(s) of contributing worker scenarios and corresponding PROCs	PROC 5 - Mixing or blending in batch processes (multistage and/or significant contact)
	PROC 8a - Transfer of chemicals from/to vessels/ large containers at non dedicated facilities
	PROC 10 - Roller application or brushing
	PROC 11 - Non industrial spraying
	PROC 14 - Production of preparations or articles by tabletting, compression, extrusion, pelletisation

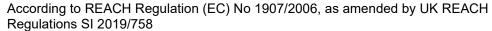
8.2 Conditions of use affecting exposure

8.2.1 Contributing Scenario (1) controlling environmental exposure for ERC 8C

Operational conditions		
ANNUAL_TONNAGE	99 to/year	
Daily amount used at site	0.054247 kg/day	
Release times per year	365 days/year	
Local freshwater dilution factor	10	
Local marine water dilution factor	100	
Release fraction to air from process	15 %	
Release fraction to wastewater from process	1 %	
Release fraction to soil from process	0 %	
Fraction tonnage to region	10 %	
Fraction used at main source	0.200 %	
STP	yes	
River flow rate	18000 m³/day	
Municipal sewage treatment plant discharge	2000000 L/day	

8.2.2 Contributing Scenario (2) controlling professional worker exposure for PROC 5

Name of contributing scenario	PROC 5 Mixing or blending in batch processes (multistage and/or significant contact)
Product characteristics	
Physical state	liquid
Concentration in substance	20 %, concentration has been considered linearly (justification: Limit the substance in product to (%): 20)
Fugacity / Dustiness	low
Frequency and duration of use	





Incozol 2

Duration of activity	> 4 hours (default)	
Frequency of use	5 days / week	
Human factors not influenced by risk management		
Exposed skin surface	480 cm^2	
Other given operational conditions affecting workers ex	posure	
Location	indoors	
Domain	professional	
Technical conditions and measures to control dispersion and exposure		
Local exhaust ventilation	no	
Conditions and measures related to personal protection,	hygiene and health evaluation	
Protective gloves	No	
Respiratory protection	no	

8.2.3 Contributing Scenario (3) controlling professional worker exposure for PROC 8A

Name of contributing scenario	PROC 8a Transfer of chemicals from/to vessels/ large containers at nor dedicated facilities		
Product characteristics			
Physical state	liquid		
Concentration in substance	20 %, concentration has been considered linearly (justification: Limit the substance in product to (%): 20)		
Fugacity / Dustiness	low		
Frequency and duration of use			
Duration of activity	> 4 hours (default)		
Frequency of use	5 days / week		
Human factors not influenced by risk management			
Exposed skin surface	960 cm ²		
Other given operational conditions affecting workers ex	xposure		
Location	indoors		
Domain	professional		
Technical conditions and measures to control dispersion	n and exposure		
Local exhaust ventilation	no		
Conditions and measures related to personal protection	, hygiene and health evaluation		
Protective gloves	No		
Respiratory protection	no		
Use of external/measured value inhalation	Inhalation exposure was estimated using ART version 1.5.		

According to REACH Regulation (EC) No 1907/2006, as amended by UK REACH Regulations SI 2019/758



Incozol 2


Date of last issue: 03.03.2023 Version 7.2 Print Date 30.04.2024

Revision Date: 30.04.2024

8.2.4 Contributing Scenario (4) controlling professional	worker exposure for PROC 10		
Name of contributing scenario	PROC 10 Roller application or brushing		
Product characteristics			
Physical state	liquid		
Concentration in substance	20 %, concentration has been considered linearly (justification: Limit the substance in product to (%): 20)		
Fugacity / Dustiness	low		
Frequency and duration of use			
Duration of activity	> 4 hours (default)		
Frequency of use	5 days / week		
Human factors not influenced by risk management			
Exposed skin surface	960 cm ²		
Other given operational conditions affecting workers	s exposure		
Location	indoors		
Domain	professional		
Technical conditions and measures to control dispers	sion and exposure		
Local exhaust ventilation	no		
Conditions and measures related to personal protect	ion, hygiene and health evaluation		
Protective gloves	No		
Respiratory protection	no		
Use of external/measured value inhalation	Inhalation exposure was estimated using ART version 1.5.		

8.2.5 Contributing Scenario (5) controlling professional worker exposure for PROC 11

Name of contributing scenario	PROC 11 Non industrial spraying		
Product characteristics	·		
Physical state	liquid		
Concentration in substance	20 %, concentration has been considered linearly (justification: Limit the substance in product to (%): 20)		
Fugacity / Dustiness	low		
Frequency and duration of use			
Duration of activity	1 - 4 hours		
Frequency of use	5 days / week		
Human factors not influenced by risk manageme	nt		
Exposed skin surface	1,500 cm ²		





Incozol 2

Date of last issue: 03.03.2023 Version 7.2 Print Date 30.04.2024

Revision Date: 30.04.2024

Other given operational conditions affecting workers exposure			
Location indoors			
Domain professional			
Technical conditions and measures to control dispersion and exposure			
Local exhaust ventilation no			
Conditions and measures related to personal protection, hygiene and health evaluation			
Protective gloves	Gloves APF 5 80 %		
Respiratory protection 90 %			

8.2.6 Contributing Scenario (6) controlling profes	1		
Name of contributing scenario	PROC 14 Production of preparations or articles by tabletting, compression, extrusion, pelletisation		
	sion, extrusion, penetisation		
Product characteristics			
Physical state	liquid		
Concentration in substance	20 %, concentration has been considered linearly (justification: Limit the substance in product to (%): 20)		
Fugacity / Dustiness	low		
Frequency and duration of use			
Duration of activity	> 4 hours (default)		
Frequency of use	5 days / week		
Human factors not influenced by risk manage	ment		
Exposed skin surface	480 cm^2		
Other given operational conditions affecting w	orkers exposure		
Location	indoors		
Domain	professional		
Technical conditions and measures to control	dispersion and exposure		
Local exhaust ventilation	n no		
Conditions and measures related to personal p	protection, hygiene and health evaluation		
Protective gloves	No		
Respiratory protection	no		

8.3 Exposure estimation

8.3.1 Contributing Scenario (1) controlling environmental exposure for ERC8C Professional application of sealants and adhesives (indoor)

According to REACH Regulation (EC) No 1907/2006, as amended by UK REACH Regulations SI 2019/758



Incozol 2

Date of last issue: 03.03.2023 Version 7.2 Print Date 30.04.2024

Revision Date: 30.04.2024

The quantitative risk characterisation for this environmental exposure has been calculated using EasyTRA.

The environmental exposure calculation per compartment is based on the algorithms of the EU TGD 2003 Risk Assessment Spreadsheet Model 1.24a.

8.3.1.1 Aquatic compartment (including sediment)

Compartments	PEC	PNEC	RCR = PEC/PNEC	MSafe kg/d
Freshwater	1.36E-6 mg/L	0.0064 mg/L	0.000212	256.139
Freshwater sediment	5.31E-6 mg/kg _{dwt}	1.047 mg/kg _{dwt}	5.07E-6	1.07E4
Marine water	1.35E-7 mg/L	0.00064 mg/L	0.000211	257.083
Marine water sediment	5.29E-7 mg/kg _{dwt}	0.1047 mg/kg _{dwt}	5.05E-6	1.07E4

8.3.1.2 Terrestrial compartment

Compartments	PEC	PNEC	RCR = PEC/PNEC	MSafe kg/d
Agricultural soil	9.02E-8 mg/kg _{dwt}	0.3029 mg/kg _{dwt}	2.98E-7	1.61E6

8.3.1.3 Microbiological activity in sewage treatment systems

Compartments	PEC	PNEC	RCR = PEC/PNEC	MSafe kg/d
STP	0.000013 mg/L	18 mg/L	7.17E-7	7.56E4

8.3.2 Contributing Scenario (2) controlling professional worker exposure for PROC 5 *Professional application of sealants and adhesives (indoor)*

The quantitative risk characterisation for this worker exposure has been calculated by EasyTRA.

The following table shows the exposure estimations via the dermal and inhalatory route together with the total exposure of workers over all routes.

Route	Exposure concentration (EC)	DNEL	Risk characterisation ratio = EC/DNEL
dermal, longterm systemic	2.743 mg/kg _{bw} /day	16.7 mg/kg _{bw} /day	0.164243
inhalation, longterm systemic	18.948 mg/m³	29.4 mg/m³	0.644501
Combined routes	5.45 mg/kg _{bw} /day	-	0.808744

According to REACH Regulation (EC) No 1907/2006, as amended by UK REACH Regulations SI 2019/758



Incozol 2

Date of last issue: 03.03.2023 Version 7.2 Print Date 30.04.2024

Revision Date: 30.04.2024

8.3.3 Contributing Scenario (3) controlling professional worker exposure for PROC 8A *Professional application of sealants and adhesives (indoor)*

The quantitative risk characterisation for this worker exposure has been calculated by EasyTRA.

The following table shows the exposure estimations via the dermal and inhalatory route together with the total exposure of workers over all routes.

Route	Exposure concentration (EC)	DNEL	Risk characterisation ratio = EC/DNEL
dermal, longterm systemic	2.743 mg/kg _{bw} /day	16.7 mg/kg _{bw} /day	0.164243
inhalation, longterm systemic (measured / external: Inhalation exposure was estimated using ART version 1.5.)	0.910 mg/m ³	29.4 mg/m ³	0.030952
Combined routes	2.873 mg/kg _{bw} /day	-	0.195195

8.3.4 Contributing Scenario (4) controlling professional worker exposure for PROC 10 *Professional application of sealants and adhesives (indoor)*

The quantitative risk characterisation for this worker exposure has been calculated by EasyTRA.

The following table shows the exposure estimations via the dermal and inhalatory route together with the total exposure of workers over all routes.

Route	Exposure concentration (EC)	DNEL	Risk characterisation ratio = EC/DNEL
dermal, longterm systemic	5.486 mg/kg _{bw} /day	16.7 mg/kg _{bw} /day	0.328486
inhalation, longterm systemic (measured / external: Inhalation exposure was estimated using ART version 1.5.)	0.310 mg/m ³	29.4 mg/m ³	0.010544
Combined routes	5.53 mg/kg _{bw} /day	-	0.33903

8.3.5 Contributing Scenario (5) controlling professional worker exposure for PROC 11 *Professional application of sealants and adhesives (indoor)*

The quantitative risk characterisation for this worker exposure has been calculated by EasyTRA.

The following table shows the exposure estimations via the dermal and inhalatory route together with the total exposure of workers over all routes.

According to REACH Regulation (EC) No 1907/2006, as amended by UK REACH Regulations SI 2019/758



Incozol 2

Date of last issue: 03.03.2023 Version 7.2 Print Date 30.04.2024

Revision Date: 30.04.2024

Route	Exposure concentration (EC)	DNEL	Risk characterisation ratio = EC/DNEL
dermal, longterm systemic	4.286 mg/kg _{bw} /day	16.7 mg/kg _{bw} /day	0.25663
inhalation, longterm systemic	11.369 mg/m ³	29.4 mg/m ³	0.386701
Combined routes	5.91 mg/kg _{bw} /day	-	0.64333

8.3.6 Contributing Scenario (6) controlling professional worker exposure for PROC 14 *Professional application of sealants and adhesives (indoor)*

The quantitative risk characterisation for this worker exposure has been calculated by EasyTRA.

The following table shows the exposure estimations via the dermal and inhalatory route together with the total exposure of workers over all routes.

Route	Exposure concentration (EC)	DNEL	Risk characterisation ratio = EC/DNEL
dermal, longterm systemic	0.685714 mg/kg _{bw} /day	16.7 mg/kg _{bw} /day	0.041061
inhalation, longterm systemic	18.948 mg/m³	29.4 mg/m ³	0.644501
Combined routes	3.393 mg/kg _{bw} /day	-	0.685562

9.1 Scenario 8: Professional application of sealants and adhesives (outdoor) (8)

This scenario is described by the following combinations of use descriptors. The corresponding contributing scenarios are described in the respective subchapters.

Description of ES 8

Free short title	Professional application of sealants and adhesives (outdoor) (8)
Systematic title based on use descriptor	ERC 8F; PROC 5, 8A, 10, 11, 14
Name of constributing environmental scenario and corresponding ERC	ERC 8f Wide dispersive outdoor use resulting in inclusion into or onto a matrix
Name(s) of contributing worker scenarios and corresponding PROCs	PROC 5 - Mixing or blending in batch processes (multistage and/or significant contact)
	PROC 8a - Transfer of chemicals from/to vessels/ large containers at non dedicated facilities
	PROC 10 - Roller application or brushing
	PROC 11 - Non industrial spraying
	PROC 14 - Production of preparations or articles by tabletting, compression, extrusion, pelletisation

According to REACH Regulation (EC) No 1907/2006, as amended by UK REACH Regulations SI 2019/758



Incozol 2

Date of last issue: 03.03.2023 Version 7.2 Print Date 30.04.2024

Revision Date: 30.04.2024

9.2 Conditions of use affecting exposure

9.2.1 Contributing Scenario (1) controlling environmental exposure for ERC 8F

Operational conditions			
ANNUAL_TONNAGE	99 to/year		
Daily amount used at site	0.054247 kg/day		
Release times per year	365 days/year		
Local freshwater dilution factor	10		
Local marine water dilution factor	100		
Release fraction to air from process	15 %		
Release fraction to wastewater from process	1 %		
Release fraction to soil from process	0.500 %		
Fraction tonnage to region	10 %		
Fraction used at main source	0.200 %		
STP	yes		
River flow rate	18000 m³/day		
Municipal sewage treatment plant discharge	2000000 L/day		

9.2.2 Contributing Scenario (2) controlling professional worker exposure for PROC 5

Name of contributing scenario	PROC 5 Mixing or blending in batch processes (multistage and/or significant contact)			
Product characteristics				
Physical state	liquid			
Concentration in substance	20 %, concentration has been considered linearly (justification: Limit the substance in product to (%): 20)			
Fugacity / Dustiness	low			
Frequency and duration of use				
Duration of activity	> 4 hours (default)			
Frequency of use	5 days / week			
Human factors not influenced by risk management				
Exposed skin surface 480 cm ²				
Other given operational conditions affecting workers ex	posure			
Location	outdoors (30%)			
Domain	professional			
Technical conditions and measures to control dispersion	and exposure			

According to REACH Regulation (EC) No 1907/2006, as amended by UK REACH Regulations SI 2019/758



Incozol 2

Date of last issue: 03.03.2023 Version 7.2 Print Date 30.04.2024

Revision Date: 30.04.2024

Local exhaust ventilation	no		
Conditions and measures related to personal protection, hygiene and health evaluation			
Protective gloves	No		
Respiratory protection	no		

Name of contributing scenario	PROC 8a Transfer of chemicals from/to vessels/ large containers at non dedicated facilities		
Product characteristics			
Physical state	liquid		
Concentration in substance	20 %, concentration has been considered linearly (justification: Limit the substance in product to (%): 20)		
Fugacity / Dustiness	low		
Frequency and duration of use			
Duration of activity	> 4 hours (default)		
Frequency of use	5 days / week		
Human factors not influenced by risk managem	nent		
Exposed skin surface	960 cm ²		
Other given operational conditions affecting wo	orkers exposure		
Location	outdoors (30%)		
Domain	professional		
Technical conditions and measures to control d	ispersion and exposure		
Local exhaust ventilation	no		
Conditions and measures related to personal pr	otection, hygiene and health evaluation		
Protective gloves	No		
Respiratory protection	no		
Use of external/measured value inhalation	Inhalation exposure was estimated using ART version 1.5.		

9.2.4 Contributing Scenario (4) controlling professional worker exposure for PROC 10

Name of contributing scenario	PROC 10 Roller application or brushing		
Product characteristics			
Physical state	liquid		
Concentration in substance	20 %, concentration has been considered linearly (justification: Limit the substance in product to (%): 20)		
Fugacity / Dustiness	low		
Frequency and duration of use			

According to REACH Regulation (EC) No 1907/2006, as amended by UK REACH Regulations SI 2019/758



Incozol 2

Date of last issue: 03.03.2023 Version 7.2 Print Date 30.04.2024

Revision Date: 30.04.2024

Duration of activity	> 4 hours (default)			
Frequency of use	5 days / week			
Human factors not influenced by risk management				
Exposed skin surface 960 cm ²				
Other given operational conditions affecting workers ex	posure			
Location	outdoors (30%)			
Domain	professional			
Technical conditions and measures to control dispersion and exposure				
Local exhaust ventilation	no			
Conditions and measures related to personal protection	, hygiene and health evaluation			
Protective gloves	No			
Respiratory protection	no			
Use of external/measured value inhalation	Inhalation exposure was estimated using ART version 1.5.			

9.2.5 Contributing Scenario (5) controlling professional worker exposure for PROC 11

Name of contributing scenario	PROC 11 Non industrial spraying			
Product characteristics				
Physical state	liquid			
Concentration in substance	20 %, concentration has been considered linearly (justification: Limit the substance in product to (%): 20)			
Fugacity / Dustiness	low			
Frequency and duration of use				
Duration of activity	1 - 4 hours			
Frequency of use	5 days / week			
Human factors not influenced by risk management				
Exposed skin surface	1,500 cm ²			
Other given operational conditions affecting workers exposure				
Location	outdoors (30%)			
Domain	professional			
Technical conditions and measures to control dispersion and exposure				
Local exhaust ventilation	no			
Conditions and measures related to personal protection, hygiene and health evaluation				
Protective gloves	Gloves APF 5 80 %			
Respiratory protection	90 %			

According to REACH Regulation (EC) No 1907/2006, as amended by UK REACH Regulations SI 2019/758



Incozol 2

Date of last issue: 03.03.2023 Version 7.2 Print Date 30.04.2024

Revision Date: 30.04.2024

9.2.6 Contributing Scenario (6) controlling professional w	orker exposure for PROC 14		
Name of contributing scenario	PROC 14 Production of preparations or articles by tabletting, compression, extrusion, pelletisation		
Product characteristics			
Physical state	liquid		
Concentration in substance	20 %, concentration has been considered linearly (justification: Limit the substance in product to (%): 20)		
Fugacity / Dustiness	low		
Frequency and duration of use			
Duration of activity	> 4 hours (default)		
Frequency of use	5 days / week		
Human factors not influenced by risk management			
Exposed skin surface	480 cm ²		
Other given operational conditions affecting workers	exposure		
Location	outdoors (30%)		
Domain	professional		
Technical conditions and measures to control dispersion	on and exposure		
Local exhaust ventilation	no		
Conditions and measures related to personal protection	n, hygiene and health evaluation		
Protective gloves	No		
Respiratory protection	no		

9.3 Exposure estimation

9.3.1 Contributing Scenario (1) controlling environmental exposure for ERC8F Professional application of sealants and adhesives (outdoor)

The quantitative risk characterisation for this environmental exposure has been calculated using EasyTRA.

The environmental exposure calculation per compartment is based on the algorithms of the EU TGD 2003 Risk Assessment Spreadsheet Model 1.24a.

9.3.1.1 Aquatic compartment (including sediment)

Compartments	PEC	PNEC	RCR = PEC/PNEC	MSafe kg/d
Freshwater	1.36E-6 mg/L	0.0064 mg/L	0.000212	256.139
Freshwater sediment	5.31E-6 mg/kg _{dwt}	1.047 mg/kg _{dwt}	5.07E-6	1.07E4

According to REACH Regulation (EC) No 1907/2006, as amended by UK REACH Regulations SI 2019/758



Incozol 2

Date of last issue: 03.03.2023 Version 7.2 Print Date 30.04.2024

Revision Date: 30.04.2024

Compartments	PEC	PNEC	RCR = PEC/PNEC	MSafe kg/d
Marine water	1.35E-7 mg/L	0.00064 mg/L	0.000211	257.083
Marine water sediment	5.29E-7 mg/kg _{dwt}	0.1047 mg/kg _{dwt}	5.05E-6	1.07E4

9.3.1.2 Terrestrial compartment

Compartments	PEC	PNEC	RCR = PEC/PNEC	MSafe kg/d
Agricultural soil	9.02E-8 mg/kg _{dwt}	0.3029 mg/kg _{dwt}	2.98E-7	1.61E6

9.3.1.3 Microbiological activity in sewage treatment systems

Compartments	PEC	PNEC	RCR = PEC/PNEC	MSafe kg/d
STP	0.000013 mg/L	18 mg/L	7.17E-7	7.56E4

9.3.2 Contributing Scenario (2) controlling professional worker exposure for PROC 5 *Professional application of sealants and adhesives (outdoor)*

The quantitative risk characterisation for this worker exposure has been calculated by EasyTRA.

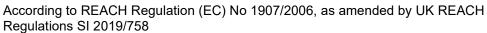
The following table shows the exposure estimations via the dermal and inhalatory route together with the total exposure of workers over all routes.

Route	Exposure concentration (EC)	DNEL	Risk characterisation ratio = EC/DNEL
dermal, longterm systemic	2.743 mg/kg _{bw} /day	16.7 mg/kg _{bw} /day	0.164243
inhalation, longterm systemic	13.264 mg/m³	29.4 mg/m ³	0.451151
Combined routes	4.638 mg/kg _{bw} /day	-	0.615394

9.3.3 Contributing Scenario (3) controlling professional worker exposure for PROC 8A *Professional application of sealants and adhesives (outdoor)*

The quantitative risk characterisation for this worker exposure has been calculated by EasyTRA.

The following table shows the exposure estimations via the dermal and inhalatory route together with the total exposure of workers over all routes.





Incozol 2

Date of last issue: 03.03.2023 Version 7.2 Print Date 30.04.2024

Revision Date: 30.04.2024

Route	Exposure concentration (EC)	DNEL	Risk characterisation ratio = EC/DNEL
dermal, longterm systemic	2.743 mg/kg _{bw} /day	16.7 mg/kg _{bw} /day	0.164243
inhalation, longterm systemic (measured / external: Inhalation exposure was estimated using ART version 1.5.)	1.1 mg/m ³	29.4 mg/m ³	0.037415
Combined routes	2.9 mg/kg _{bw} /day	-	0.201658

9.3.4 Contributing Scenario (4) controlling professional worker exposure for PROC 10 *Professional application of sealants and adhesives (outdoor)*

The quantitative risk characterisation for this worker exposure has been calculated by EasyTRA.

The following table shows the exposure estimations via the dermal and inhalatory route together with the total exposure of workers over all routes.

Route	Exposure concentration (EC)	DNEL	Risk characterisation ratio = EC/DNEL
dermal, longterm systemic	5.486 mg/kg _{bw} /day	16.7 mg/kg _{bw} /day	0.328486
inhalation, longterm systemic (measured / external: Inhalation exposure was estimated using ART version 1.5.)	0.360 mg/m ³	29.4 mg/m ³	0.012245
Combined routes	5.537 mg/kg _{bw} /day	-	0.340731

9.3.5 Contributing Scenario (5) controlling professional worker exposure for PROC 11 *Professional application of sealants and adhesives (outdoor)*

The quantitative risk characterisation for this worker exposure has been calculated by EasyTRA.

The following table shows the exposure estimations via the dermal and inhalatory route together with the total exposure of workers over all routes.

Route	Exposure concentration (EC)	DNEL	Risk characterisation ratio = EC/DNEL
dermal, longterm systemic	4.286 mg/kg _{bw} /day	16.7 mg/kg _{bw} /day	0.25663
inhalation, longterm systemic	7.958 mg/m ³	29.4 mg/m ³	0.27069
Combined routes	5.423 mg/kg _{bw} /day	-	0.52732

9.3.6 Contributing Scenario (6) controlling professional worker exposure for PROC 14

According to REACH Regulation (EC) No 1907/2006, as amended by UK REACH Regulations SI 2019/758



Incozol 2

Date of last issue: 03.03.2023 Version 7.2 Print Date 30.04.2024

Revision Date: 30.04.2024

Professional application of sealants and adhesives (outdoor)

The quantitative risk characterisation for this worker exposure has been calculated by EasyTRA.

The following table shows the exposure estimations via the dermal and inhalatory route together with the total exposure of workers over all routes.

Route	Exposure concentration (EC)	DNEL	Risk characterisation ratio = EC/DNEL
dermal, longterm systemic	0.685714 mg/kg _{bw} /day	16.7 mg/kg _{bw} /day	0.041061
inhalation, longterm systemic	13.264 mg/m³	29.4 mg/m³	0.451151
Combined routes	2.581 mg/kg _{bw} /day	-	0.492212

10.1 Scenario 9: Professional application of coatings and fillers (indoor) (9)

This scenario is described by the following combinations of use descriptors. The corresponding contributing scenarios are described in the respective subchapters.

Description of ES 9

Description of ES 9	
Free short title	Professional application of coatings and fillers (indoor) (9)
Systematic title based on use descriptor	ERC 8C; PROC 5, 8A, 10, 11, 13
Name of constributing environmental scenario and corresponding ERC	ERC 8c Wide dispersive indoor use resulting in inclusion into or onto a matrix
Name(s) of contributing worker scenarios and corresponding PROCs	PROC 5 - Mixing or blending in batch processes (multistage and/or significant contact)
	PROC 8a - Transfer of chemicals from/to vessels/ large containers at non dedicated facilities
	PROC 10 - Roller application or brushing
	PROC 11 - Non industrial spraying
	PROC 13 - Treatment of articles by dipping and pouring

10.2 Conditions of use affecting exposure

10.2.1 Contributing Scenario (1) controlling environmental exposure for ERC 8C

10.2.1 Contributing Section (1) controlling chyrrollinental exposure for ERC 6C	
Operational conditions	
ANNUAL_TONNAGE	99 to/year
Daily amount used at site	0.054247 kg/day
Release times per year 365 days/year	
Local freshwater dilution factor 10	

According to REACH Regulation (EC) No 1907/2006, as amended by UK REACH Regulations SI 2019/758



Incozol 2

Revision Date: 30.04.2024

Local marine water dilution factor	100
Release fraction to air from process	15 %
Release fraction to wastewater from process	1 %
Release fraction to soil from process	0 %
Fraction tonnage to region	10 %
Fraction used at main source	0.200 %
STP	yes
River flow rate	18000 m³/day
Municipal sewage treatment plant discharge	2000000 L/day

10.2.2 Contributing Scenario (2) controlling professional worker exposure for PROC 5

Name of contributing scenario	PROC 5 Mixing or blending in batch processes (multistage and/or significant contact)
Product characteristics	·
Physical state	liquid
Concentration in substance	20 %, concentration has been considered linearly (justification: Limit the substance in product to (%): 20)
Fugacity / Dustiness	low
Frequency and duration of use	·
Duration of activity	> 4 hours (default)
Frequency of use	5 days / week
Human factors not influenced by risk mana	gement
Exposed skin surface	480 cm^2
Other given operational conditions affecting	workers exposure
Location	indoors
Domain	professional
Technical conditions and measures to contro	ol dispersion and exposure
Local exhaust ventilation	no
Conditions and measures related to persona	l protection, hygiene and health evaluation
Protective gloves	No
Respiratory protection	no

10.2.3 Contributing Scenario (3) controlling professional worker exposure for PROC 8A

9	PROC 8a Transfer of chemicals from/to vessels/ large containers at non dedicated facilities
Product characteristics	

According to REACH Regulation (EC) No 1907/2006, as amended by UK REACH Regulations SI 2019/758



Incozol 2

Date of last issue: 03.03.2023 Version 7.2 Print Date 30.04.2024

Physical state	liquid
Concentration in substance	20 %, concentration has been considered linearly (justification: Limit the substance in product to (%): 20)
Fugacity / Dustiness	low
Frequency and duration of use	
Duration of activity	> 4 hours (default)
Frequency of use	5 days / week
Human factors not influenced by risk management	nt
Exposed skin surface	960 cm ²
Other given operational conditions affecting world	kers exposure
Location	indoors
Domain	professional
Technical conditions and measures to control disp	persion and exposure
Local exhaust ventilation	no
Conditions and measures related to personal prot	tection, hygiene and health evaluation
Protective gloves	No
Respiratory protection	no
Use of external/measured value inhalation	Inhalation exposure was estimated using ART version 1.5.

10.2.4 Contributing Scenario (4) controlling professional worker exposure for PROC 10

Name of contributing scenario	PROC 10 Roller application or brushing		
Product characteristics			
Physical state	liquid		
Concentration in substance	20 %, concentration has been considered linearly (justification: Limit the substance in product to (%): 20)		
Fugacity / Dustiness	low		
Frequency and duration of use			
Duration of activity	> 4 hours (default)		
Frequency of use	5 days / week		
Human factors not influenced by risk man	nagement		
Exposed skin surface	ed skin surface 960 cm ²		
Other given operational conditions affection	ng workers exposure		
Location	indoors		
Domain	professional		
Technical conditions and measures to cont	trol dispersion and exposure		

According to REACH Regulation (EC) No 1907/2006, as amended by UK REACH Regulations SI 2019/758



Incozol 2

Date of last issue: 03.03.2023 Version 7.2 Print Date 30.04.2024

Revision Date: 30.04.2024

Local exhaust ventilation	no
Conditions and measures related to personal protection,	hygiene and health evaluation
Protective gloves	No
Respiratory protection	no
Use of external/measured value inhalation	Inhalation exposure was estimated using ART version 1.5.

10.2.5 Contributing Scenario (5) controlling professional worker exposure for PROC 11

Name of contributing scenario	PROC 11 Non industrial spraying			
Product characteristics				
Physical state	liquid			
Concentration in substance	20 %, concentration has been considered linearly (justification: Limit the substance in product to (%): 20)			
Fugacity / Dustiness	low			
Frequency and duration of use				
Duration of activity	1 - 4 hours			
Frequency of use	5 days / week			
Human factors not influenced by risk man	agement			
Exposed skin surface	$1,500 \text{ cm}^2$			
Other given operational conditions affecting	ng workers exposure			
Location	indoors			
Domain	professional			
Technical conditions and measures to cont	rol dispersion and exposure			
Local exhaust ventilation	no			
Conditions and measures related to person	nal protection, hygiene and health evaluation			
Protective gloves	Gloves APF 5 80 %			
Respiratory protection	90 %			

10.2.6 Contributing Scenario (6) controlling professional worker exposure for PROC 13

Name of contributing scenario	PROC 13 Treatment of articles by dipping and pouring		
Product characteristics			
Physical state	liquid		
Concentration in substance	20 %, concentration has been considered linearly (justification: Limit the substance in product to (%): 20)		
Fugacity / Dustiness	low		
Frequency and duration of use	,		

According to REACH Regulation (EC) No 1907/2006, as amended by UK REACH Regulations SI 2019/758



Incozol 2

Date of last issue: 03.03.2023 Version 7.2 Print Date 30.04.2024

Revision Date: 30.04.2024

Duration of activity	> 4 hours (default)		
Frequency of use	5 days / week		
Human factors not influenced by risk management			
Exposed skin surface	480 cm^2		
Other given operational conditions affecting workers exposure			
Location	indoors		
Domain	professional		
Technical conditions and measures to control dispersion and exposure			
Local exhaust ventilation	no		
Conditions and measures related to personal protection, hygiene and health evaluation			
Protective gloves	No		
Respiratory protection	no		

10.3 Exposure estimation

10.3.1 Contributing Scenario (1) controlling environmental exposure for ERC8C *Professional application of coatings and fillers (indoor)*

The quantitative risk characterisation for this environmental exposure has been calculated using EasyTRA.

The environmental exposure calculation per compartment is based on the algorithms of the EU TGD 2003 Risk Assessment Spreadsheet Model 1.24a.

10.3.1.1 Aquatic compartment (including sediment)

Compartments	PEC	PNEC	RCR = PEC/PNEC	MSafe kg/d
Freshwater	1.36E-6 mg/L	0.0064 mg/L	0.000212	256.139
Freshwater sediment	5.31E-6 mg/kg _{dwt}	1.047 mg/kg _{dwt}	5.07E-6	1.07E4
Marine water	1.35E-7 mg/L	0.00064 mg/L	0.000211	257.083
Marine water sediment	5.29E-7 mg/kg _{dwt}	0.1047 mg/kg _{dwt}	5.05E-6	1.07E4

10.3.1.2 Terrestrial compartment

Compartments	PEC	PNEC	RCR = PEC/PNEC	MSafe kg/d
Agricultural soil	9.02E-8 mg/kg _{dwt}	0.3029 mg/kg _{dwt}	2.98E-7	1.61E6

According to REACH Regulation (EC) No 1907/2006, as amended by UK REACH Regulations SI 2019/758



Incozol 2

Date of last issue: 03.03.2023 Version 7.2 Print Date 30.04.2024

Revision Date: 30.04.2024

10.3.1.3 Microbiological activity in sewage treatment systems

Compartments	PEC	PNEC	RCR = PEC/PNEC	MSafe kg/d
STP	0.000013 mg/L	18 mg/L	7.17E-7	7.56E4

10.3.2 Contributing Scenario (2) controlling professional worker exposure for PROC 5 *Professional application of coatings and fillers (indoor)*

The quantitative risk characterisation for this worker exposure has been calculated by EasyTRA.

The following table shows the exposure estimations via the dermal and inhalatory route together with the total exposure of workers over all routes.

Route	Exposure concentration (EC)	DNEL	Risk characterisation ratio = EC/DNEL
dermal, longterm systemic	2.743 mg/kg _{bw} /day	16.7 mg/kg _{bw} /day	0.164243
inhalation, longterm systemic	18.948 mg/m³	29.4 mg/m ³	0.644501
Combined routes	5.45 mg/kg _{bw} /day	-	0.808744

10.3.3 Contributing Scenario (3) controlling professional worker exposure for PROC 8A *Professional application of coatings and fillers (indoor)*

The quantitative risk characterisation for this worker exposure has been calculated by EasyTRA.

The following table shows the exposure estimations via the dermal and inhalatory route together with the total exposure of workers over all routes.

Route	Exposure concentration (EC)	DNEL	Risk characterisation ratio = EC/DNEL
dermal, longterm systemic	2.743 mg/kg _{bw} /day	16.7 mg/kg _{bw} /day	0.164243
inhalation, longterm systemic (measured / external: Inhalation exposure was estimated using ART version 1.5.)	0.910 mg/m ³	29.4 mg/m ³	0.030952
Combined routes	2.873 mg/kg _{bw} /day	-	0.195195

10.3.4 Contributing Scenario (4) controlling professional worker exposure for PROC 10 *Professional application of coatings and fillers (indoor)*

The quantitative risk characterisation for this worker exposure has been calculated by EasyTRA.

According to REACH Regulation (EC) No 1907/2006, as amended by UK REACH Regulations SI 2019/758



Incozol 2

Revision Date: 30.04.2024

The following table shows the exposure estimations via the dermal and inhalatory route together with the total exposure of workers over all routes.

Route	Exposure concentration (EC)	DNEL	Risk characterisation ratio = EC/DNEL
dermal, longterm systemic	5.486 mg/kg _{bw} /day	16.7 mg/kg _{bw} /day	0.328486
inhalation, longterm systemic (measured / external: Inhalation exposure was estimated using ART version 1.5.)	0.310 mg/m ³	29.4 mg/m ³	0.010544
Combined routes	5.53 mg/kg _{bw} /day	-	0.33903

10.3.5 Contributing Scenario (5) controlling professional worker exposure for PROC 11 *Professional application of coatings and fillers (indoor)*

The quantitative risk characterisation for this worker exposure has been calculated by EasyTRA.

The following table shows the exposure estimations via the dermal and inhalatory route together with the total exposure of workers over all routes.

Route	Exposure concentration (EC)	DNEL	Risk characterisation ratio = EC/DNEL
dermal, longterm systemic	4.286 mg/kg _{bw} /day	16.7 mg/kg _{bw} /day	0.25663
inhalation, longterm systemic	11.369 mg/m ³	29.4 mg/m ³	0.386701
Combined routes	5.91 mg/kg _{bw} /day	-	0.64333

10.3.6 Contributing Scenario (6) controlling professional worker exposure for PROC 13 *Professional application of coatings and fillers (indoor)*

The quantitative risk characterisation for this worker exposure has been calculated by EasyTRA.

The following table shows the exposure estimations via the dermal and inhalatory route together with the total exposure of workers over all routes.

Route	Exposure concentration (EC)	DNEL	Risk characterisation ratio = EC/DNEL
dermal, longterm systemic	2.743 mg/kg _{bw} /day	16.7 mg/kg _{bw} /day	0.164243
inhalation, longterm systemic	18.948 mg/m³	29.4 mg/m ³	0.644501
Combined routes	5.45 mg/kg _{bw} /day	-	0.808744

According to REACH Regulation (EC) No 1907/2006, as amended by UK REACH Regulations SI 2019/758



Incozol 2

Date of last issue: 03.03.2023 Version 7.2 Print Date 30.04.2024

Revision Date: 30.04.2024

11.1 Scenario 10: Professional application of coatings and fillers (outdoor) (10)

This scenario is described by the following combinations of use descriptors. The corresponding contributing scenarios are described in the respective subchapters.

Description of ES 10


Description of ES 10		
Free short title	Professional application of coatings and fillers (outdoor) (10)	
Systematic title based on use descriptor	ERC 8F; PROC 5, 8A, 10, 11, 13	
Name of constributing environmental scenario and corresponding ERC	ERC 8f Wide dispersive outdoor use resulting in inclusion into or onto matrix	
Name(s) of contributing worker scenarios and corresponding PROCs	PROC 5 - Mixing or blending in batch processes (multistage and/or significant contact)	
	PROC 8a - Transfer of chemicals from/to vessels/ large containers at non dedicated facilities	
	PROC 10 - Roller application or brushing	
	PROC 11 - Non industrial spraying	
	PROC 13 - Treatment of articles by dipping and pouring	

11.2 Conditions of use affecting exposure

11.2.1 Contributing Scenario (1) controlling environmental exposure for ERC 8F

Operational conditions		
ANNUAL_TONNAGE	99 to/year	
Daily amount used at site	0.054247 kg/day	
Release times per year	365 days/year	
Local freshwater dilution factor	10	
Local marine water dilution factor	100	
Release fraction to air from process	15 %	
Release fraction to wastewater from process	1 %	
Release fraction to soil from process	0.500 %	
Fraction tonnage to region	10 %	
Fraction used at main source	0.200 %	
STP	yes	
River flow rate	18000 m ³ /day	
Municipal sewage treatment plant discharge	2000000 L/day	

11.2.2 Contributing Scenario (2) controlling professional worker exposure for PROC 5





Incozol 2

Name of contributing scenario	PROC 5 Mixing or blending in batch processes (multistage and/or significant contact)
Product characteristics	
Physical state	liquid
Concentration in substance	20 %, concentration has been considered linearly (justification: Limit the substance in product to (%): 20)
Fugacity / Dustiness	low
Frequency and duration of use	
Duration of activity	> 4 hours (default)
Frequency of use	5 days / week
Human factors not influenced by risk manage	gement
Exposed skin surface	480 cm^2
Other given operational conditions affecting	workers exposure
Location	outdoors (30%)
Domain	professional
Technical conditions and measures to control	ol dispersion and exposure
Local exhaust ventilation	no
Conditions and measures related to persona	l protection, hygiene and health evaluation
Protective gloves	No
Respiratory protection	no

11.2.3 Contributing Scenario (3) controlling professional worker exposure for PROC 8A

Name of contributing scenario	PROC 8a Transfer of chemicals from/to vessels/ large containers at non dedicated facilities	
Product characteristics	·	
Physical state	liquid	
Concentration in substance	20 %, concentration has been considered linearly (justification: Limit the substance in product to (%): 20)	
Fugacity / Dustiness	low	
Frequency and duration of use	·	
Duration of activity	> 4 hours (default)	
Frequency of use	5 days / week	
Human factors not influenced by risk man	agement	
Exposed skin surface	960 cm ²	
Other given operational conditions affecting	g workers exposure	

According to REACH Regulation (EC) No 1907/2006, as amended by UK REACH Regulations SI 2019/758



Incozol 2

Date of last issue: 03.03.2023 Version 7.2 Print Date 30.04.2024

Revision Date: 30.04.2024

Location	outdoors (30%)		
Domain	professional		
Technical conditions and measures to control dispersion and exposure			
Local exhaust ventilation	no		
Conditions and measures related to personal protection, hygiene and health evaluation			
Protective gloves No			
Respiratory protection	no		
Use of external/measured value inhalation	Inhalation exposure was estimated using ART version 1.5.		

11.2.4 Contributing Scenario (4) controlling professional worker exposure for PROC 10

11.2.4 Contributing Scenario (4) controlling profess		
Name of contributing scenario	PROC 10 Roller application or brushing	
Product characteristics		
Physical state	liquid	
Concentration in substance	20 %, concentration has been considered linearly (justification: Limit the substance in product to (%): 20)	
Fugacity / Dustiness	low	
Frequency and duration of use		
Duration of activity	> 4 hours (default)	
Frequency of use	5 days / week	
Human factors not influenced by risk manageme	ent	
Exposed skin surface	960 cm ²	
Other given operational conditions affecting wo	rkers exposure	
Location	outdoors (30%)	
Domain	professional	
Technical conditions and measures to control dis	spersion and exposure	
Local exhaust ventilation	no	
Conditions and measures related to personal pro	otection, hygiene and health evaluation	
Protective gloves	No	
Respiratory protection	no	
Use of external/measured value inhalation	Inhalation exposure was estimated using ART version 1.5.	

11.2.5 Contributing Scenario (5) controlling professional worker exposure for PROC 11

Name of contributing scenario PROC 11 Non industrial spraying	
Product characteristics	
Physical state	liquid

According to REACH Regulation (EC) No 1907/2006, as amended by UK REACH Regulations SI 2019/758



Incozol 2

Concentration in substance	20 %, concentration has been considered linearly (justification: Limit the substance in product to (%): 20)		
Fugacity / Dustiness	low		
Frequency and duration of use			
Duration of activity	1 - 4 hours		
Frequency of use	5 days / week		
Human factors not influenced by risk management			
Exposed skin surface	1,500 cm ²		
Other given operational conditions affecting workers e	exposure		
Location	outdoors (30%)		
Domain	professional		
Technical conditions and measures to control dispersion	on and exposure		
Local exhaust ventilation	no		
Conditions and measures related to personal protection, hygiene and health evaluation			
Protective gloves	Gloves APF 5 80 %		
Respiratory protection	90 %		

11.2.6 Contributing Scenario (6) controlling professional worker exposure for PROC 13

Name of contributing scenario	PROC 13 Treatment of articles by dipping and pouring		
Product characteristics			
Physical state	liquid		
Concentration in substance	20 %, concentration has been considered linearly (justification: Limit the substance in product to (%): 20)		
Fugacity / Dustiness	low		
Frequency and duration of use			
Duration of activity	> 4 hours (default)		
Frequency of use	5 days / week		
Human factors not influenced by risk management			
Exposed skin surface	480 cm ²		
Other given operational conditions affecting workers ex	posure		
Location	outdoors (30%)		
Domain	professional		
Technical conditions and measures to control dispersion and exposure			
Local exhaust ventilation	no		
Conditions and measures related to personal protection, hygiene and health evaluation			

According to REACH Regulation (EC) No 1907/2006, as amended by UK REACH Regulations SI 2019/758



Incozol 2

Date of last issue: 03.03.2023 Version 7.2 Print Date 30.04.2024

Revision Date: 30.04.2024

Protective gloves	No
Respiratory protection	no

11.3 Exposure estimation

11.3.1 Contributing Scenario (1) controlling environmental exposure for ERC8F *Professional application of coatings and fillers (outdoor)*

The quantitative risk characterisation for this environmental exposure has been calculated using EasyTRA.

The environmental exposure calculation per compartment is based on the algorithms of the EU TGD 2003 Risk Assessment Spreadsheet Model 1.24a.

11.3.1.1 Aquatic compartment (including sediment)

Compartments	PEC	PNEC	RCR = PEC/PNEC	MSafe kg/d
Freshwater	1.36E-6 mg/L	0.0064 mg/L	0.000212	256.139
Freshwater sediment	5.31E-6 mg/kg _{dwt}	1.047 mg/kg _{dwt}	5.07E-6	1.07E4
Marine water	1.35E-7 mg/L	0.00064 mg/L	0.000211	257.083
Marine water sediment	5.29E-7 mg/kg _{dwt}	0.1047 mg/kg _{dwt}	5.05E-6	1.07E4

11.3.1.2 Terrestrial compartment

Compartments	PEC	PNEC	RCR = PEC/PNEC	MSafe kg/d
Agricultural soil	9.02E-8 mg/kg _{dwt}	0.3029 mg/kg _{dwt}	2.98E-7	1.61E6

11.3.1.3 Microbiological activity in sewage treatment systems

Compartments	PEC	PNEC	RCR = PEC/PNEC	MSafe kg/d
STP	0.000013 mg/L	18 mg/L	7.17E-7	7.56E4

11.3.2 Contributing Scenario (2) controlling professional worker exposure for PROC 5 *Professional application of coatings and fillers (outdoor)*

The quantitative risk characterisation for this worker exposure has been calculated by EasyTRA.

The following table shows the exposure estimations via the dermal and inhalatory route together with the total expo-

According to REACH Regulation (EC) No 1907/2006, as amended by UK REACH Regulations SI 2019/758



Incozol 2

Date of last issue: 03.03.2023 Version 7.2 Print Date 30.04.2024

Revision Date: 30.04.2024

sure of workers over all routes.

Route	Exposure concentration (EC)	DNEL	Risk characterisation ratio = EC/DNEL
dermal, longterm systemic	2.743 mg/kg _{bw} /day	16.7 mg/kg _{bw} /day	0.164243
inhalation, longterm systemic	13.264 mg/m³	29.4 mg/m ³	0.451151
Combined routes	4.638 mg/kg _{bw} /day	-	0.615394

11.3.3 Contributing Scenario (3) controlling professional worker exposure for PROC 8A *Professional application of coatings and fillers (outdoor)*

The quantitative risk characterisation for this worker exposure has been calculated by EasyTRA.

The following table shows the exposure estimations via the dermal and inhalatory route together with the total exposure of workers over all routes.

Route	Exposure concentration (EC)	DNEL	Risk characterisation ratio = EC/DNEL
dermal, longterm systemic	2.743 mg/kg _{bw} /day	16.7 mg/kg _{bw} /day	0.164243
inhalation, longterm systemic (measured / external: Inhalation exposure was estimated using ART version 1.5.)	1.1 mg/m ³	29.4 mg/m ³	0.037415
Combined routes	2.9 mg/kg _{bw} /day	-	0.201658

11.3.4 Contributing Scenario (4) controlling professional worker exposure for PROC 10 *Professional application of coatings and fillers (outdoor)*

The quantitative risk characterisation for this worker exposure has been calculated by EasyTRA.

The following table shows the exposure estimations via the dermal and inhalatory route together with the total exposure of workers over all routes.

Route	Exposure concentration (EC)	DNEL	Risk characterisation ratio = EC/DNEL
dermal, longterm systemic	5.486 mg/kg _{bw} /day	16.7 mg/kg _{bw} /day	0.328486
inhalation, longterm systemic (measured / external: Inhalation exposure was estimated using ART version 1.5.)	0.360 mg/m ³	29.4 mg/m ³	0.012245
Combined routes	5.537 mg/kg _{bw} /day	-	0.340731

According to REACH Regulation (EC) No 1907/2006, as amended by UK REACH Regulations SI 2019/758



Incozol 2

Date of last issue: 03.03.2023 Version 7.2 Print Date 30.04.2024

Revision Date: 30.04.2024

11.3.5 Contributing Scenario (5) controlling professional worker exposure for PROC 11 *Professional application of coatings and fillers (outdoor)*

The quantitative risk characterisation for this worker exposure has been calculated by EasyTRA.

The following table shows the exposure estimations via the dermal and inhalatory route together with the total exposure of workers over all routes.

Route	Exposure concentration (EC)		Risk characterisation ratio = EC/DNEL
dermal, longterm systemic	4.286 mg/kg _{bw} /day	16.7 mg/kg _{bw} /day	0.25663
inhalation, longterm systemic	7.958 mg/m ³	29.4 mg/m³	0.27069
Combined routes	5.423 mg/kg _{bw} /day	-	0.52732

11.3.6 Contributing Scenario (6) controlling professional worker exposure for PROC 13 *Professional application of coatings and fillers (outdoor)*

The quantitative risk characterisation for this worker exposure has been calculated by EasyTRA.

The following table shows the exposure estimations via the dermal and inhalatory route together with the total exposure of workers over all routes.

Route	Exposure concentration (EC)	DNEL	Risk characterisation ratio = EC/DNEL
dermal, longterm systemic	2.743 mg/kg _{bw} /day	16.7 mg/kg _{bw} /day	0.164243
inhalation, longterm systemic	13.264 mg/m³	29.4 mg/m ³	0.451151
Combined routes	4.638 mg/kg _{bw} /day	-	0.615394

12.1 Scenario 11: Consumer use of sealants and adhesives (indoor) (11)

This scenario is described by the following combinations of use descriptors. The corresponding contributing scenarios are described in the respective subchapters.

Description of ES 11

Free short title	Consumer use of sealants and adhesives (indoor) (11)
Systematic title based on use descriptor	ERC 8C; PC 1
Name of constributing environmental scenario and corresponding ERC	ERC 8c Wide dispersive indoor use resulting in inclusion into or onto a matrix

According to REACH Regulation (EC) No 1907/2006, as amended by UK REACH Regulations SI 2019/758



Incozol 2

Date of last issue: 03.03.2023 Version 7.2 Print Date 30.04.2024

Revision Date: 30.04.2024

Name(s) of contributing consumer scenarios and corresponding PCs/ACs	PC 1 Adhesives, Sealants
1 9	PC 1 Adhesives, Sealants
	PC 1 Adhesives, Sealants

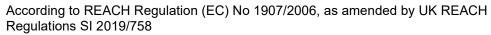
12.2 Conditions of use affecting exposure

12.2.1 Contributing Scenario (1) controlling environmental exposure for ERC 8C

Operational conditions		
ANNUAL_TONNAGE	99 to/year	
Daily amount used at site	0.054247 kg/day	
Release times per year	365 days/year	
Local freshwater dilution factor	10	
Local marine water dilution factor	100	
Release fraction to air from process	15 %	
Release fraction to wastewater from process	1 %	
Release fraction to soil from process	0 %	
Fraction tonnage to region	10 %	
Fraction used at main source	0.200 %	
STP	yes	
River flow rate	18000 m³/day	
Municipal sewage treatment plant discharge	2000000 L/day	

12.2.2 Contributing Scenario (2) controlling consumer exposure for PC 1

Name of contributing scenario	PC 1 Adhesives, Sealants
Scenario subtitle	Mixing loading
Calculation model	ConsExpo
Frequency and duration of use	
Inhalation	
Exposure calculation result type	Mean concentration yearly
Frequency of use	1 per year
Exposure time	480 min
Application duration	480 min
Dermal	
Exposure calculation result type	Internal dose chronic
Frequency of use	1 per year





Incozol 2


Date of last issue: 03.03.2023 Version 7.2 Print Date 30.04.2024

Revision Date: 30.04.2024

Due du et als aus et aus et		
Product characteristics		
Spray application	no	
Product ingredient fraction by weight	100 %	
Mol weight matrix	3,000 g/mol	
Mass transfer rate	- m/min	
Amounts used		
Inhalation	1.00E4 g	
Dermal	2 g	
Human factors not influenced by risk manage	ement	
Exposed skin surface (dermal)	215 cm ²	
Other given operational conditions affecting of	onsumers exposure	
Inhalation		
Room volume	1 m ³	
Ventilation rate	0.600 1/h	
Release are is constant	·	
Release area	$1,000 \text{ cm}^2$	
Release temperature	20 °C	
Dermal		
Uptake fraction	100 %	

12.2.3 Contributing Scenario (3) controlling consumer exposure for PC 1

Name of contributing scenario	PC 1 Adhesives, Sealants	
Scenario subtitle	Joint and assembly sealant	
Calculation model	ConsExpo	
Frequency and duration of use		
Inhalation		
Exposure calculation result type	Mean concentration yearly	
Frequency of use	1 per year	
Exposure time	480 min	
Application duration	480 min	
Dermal		
Exposure calculation result type	Internal dose chronic	
Frequency of use	1 per year	
Release duration	2.88E4 sec	





Incozol 2

Date of last issue: 03.03.2023 Version 7.2 Print Date 30.04.2024

Revision Date: 30.04.2024

Product characteristics		
Spray application	no	
Product ingredient fraction by weight	100 %	
Mol weight matrix	3,000 g/mol	
Mass transfer rate	- m/min	
Amounts used		
Inhalation	1.00E4 g	
Human factors not influenced by risk manage	ment	
Exposed skin surface (dermal)	2 cm ²	
Contact rate	50 mg/min	
Other given operational conditions affecting consumers exposure		
Inhalation		
Room volume	20 m^3	
Ventilation rate	0.600 1/h	
Release area increases over time		
Release area	1.5 cm ²	
Release temperature	20 °C	
Dermal		
Uptake fraction	100 %	

12.2.4 Contributing Scenario (4) controlling consumer exposure for PC 1

Name of contributing scenario	PC 1 Adhesives, Sealants	
Scenario subtitle	Glue to surface	
Calculation model	ConsExpo	
Frequency and duration of use		
Inhalation		
Exposure calculation result type	Mean concentration yearly	
Frequency of use	1 per year	
Exposure time	480 min	
Application duration	480 min	
Dermal		
Exposure calculation result type	Internal dose chronic	
Frequency of use	1 per year	
Release duration	2.88E4 sec	

According to REACH Regulation (EC) No 1907/2006, as amended by UK REACH Regulations SI 2019/758



Incozol 2

Date of last issue: 03.03.2023 Version 7.2 Print Date 30.04.2024

Revision Date: 30.04.2024

Product characteristics		
Spray application	no	
Product ingredient fraction by weight	100 %	
Mol weight matrix	3,000 g/mol	
Mass transfer rate	- m/min	
Amounts used		
Inhalation	1.00E4 g	
Human factors not influenced by risk manage	ment	
Exposed skin surface (dermal)	430 cm ²	
Contact rate	30 mg/min	
Other given operational conditions affecting consumers exposure		
Inhalation		
Room volume	58 m ³	
Ventilation rate	0.600 1/h	
Release area increases over time		
Release area	1.00E4 cm ²	
Release temperature	20 °C	
Dermal		
Uptake fraction	100 %	

12.3 Exposure estimation

12.3.1 Contributing Scenario (1) controlling environmental exposure for ERC8C *Consumer use of sealants and adhesives (indoor)*

The quantitative risk characterisation for this environmental exposure has been calculated using EasyTRA.

The environmental exposure calculation per compartment is based on the algorithms of the EU TGD 2003 Risk Assessment Spreadsheet Model 1.24a.

12.3.1.1 Aquatic compartment (including sediment)

Compartments	PEC	PNEC	RCR = PEC/PNEC	MSafe kg/d
Freshwater	1.36E-6 mg/L	0.0064 mg/L	0.000212	256.139
Freshwater sediment	5.31E-6 mg/kg _{dwt}	1.047 mg/kg _{dwt}	5.07E-6	1.07E4
Marine water	1.35E-7 mg/L	0.00064 mg/L	0.000211	257.083
Marine water sediment	5.29E-7 mg/kg _{dwt}	0.1047 mg/kg _{dwt}	5.05E-6	1.07E4

According to REACH Regulation (EC) No 1907/2006, as amended by UK REACH Regulations SI 2019/758



Incozol 2

Date of last issue: 03.03.2023 Version 7.2 Print Date 30.04.2024

Revision Date: 30.04.2024

12.3.1.2 Terrestrial compartment

Compartments	PEC	PNEC	RCR = PEC/PNEC	MSafe kg/d
Agricultural soil	9.02E-8 mg/kg _{dwt}	0.3029 mg/kg _{dwt}	2.98E-7	1.61E6

12.3.1.3 Microbiological activity in sewage treatment systems

Compartments	PEC	PNEC	RCR = PEC/PNEC	MSafe kg/d
STP	0.000013 mg/L	18 mg/L	7.17E-7	7.56E4

12.3.2 Contributing Scenario (2) controlling consumer exposure for PC 1 Consumer use of sealants and adhesives (indoor) Mixing loading

The quantitative risk characterisation for this consumer exposure has been calculated by EasyTRA.

The following table shows the exposure estimations via the oral, dermal and inhalatory route together with the total exposure of consumers over all routes.

Route	Exposure concentration (EC)	DNEL	Risk characterisation ratio = EC/DNEL
dermal longterm systemic	0.091324 mg/kg _{bw} /day	8.3 mg/kg _{bw} /day	0.011003
inhalation longterm systemic (Mean concentration yearly)	0.212955 mg/m ³	6.25 mg/m ³	0.034073
oral	-	-	-
Combined routes	0.130248 mg/kg _{bw} /day	-	0.045076

12.3.3 Contributing Scenario (3) controlling consumer exposure for PC 1 Consumer use of sealants and adhesives (indoor) Joint and assembly sealant

The quantitative risk characterisation for this consumer exposure has been calculated by EasyTRA.

The following table shows the exposure estimations via the oral, dermal and inhalatory route together with the total exposure of consumers over all routes.

Route	Exposure concentration	DNEL	Risk characterisation
	(EC)		ratio = EC/DNEL

According to REACH Regulation (EC) No 1907/2006, as amended by UK REACH Regulations SI 2019/758



Incozol 2

Revision Date: 30.04.2024

Route	Exposure concentration (EC)	DNEL	Risk characterisation ratio = EC/DNEL
dermal longterm systemic	1.096 mg/kg _{bw} /day	8.3 mg/kg _{bw} /day	0.132035
inhalation longterm systemic (Mean concentration yearly)	0.076117 mg/m ³	6.25 mg/m ³	0.012179
oral	-	-	-
Combined routes	1.11 mg/kg _{bw} /day	-	0.144214

12.3.4 Contributing Scenario (4) controlling consumer exposure for PC 1 Consumer use of sealants and adhesives (indoor) Glue to surface

The quantitative risk characterisation for this consumer exposure has been calculated by EasyTRA.

The following table shows the exposure estimations via the oral, dermal and inhalatory route together with the total exposure of consumers over all routes.

Route	Exposure concentration (EC)	DNEL	Risk characterisation ratio = EC/DNEL
dermal longterm systemic	0.657534 mg/kg _{bw} /day	8.3 mg/kg _{bw} /day	0.079221
inhalation longterm systemic (Mean concentration yearly)	0.21089 mg/m ³	6.25 mg/m ³	0.033742
oral	-	-	-
Combined routes	0.69608 mg/kg _{bw} /day	-	0.112963

13.1 Scenario 12: Consumer use of sealants and adhesives (outdoor) (12)

This scenario is described by the following combinations of use descriptors. The corresponding contributing scenarios are described in the respective subchapters.

Description of ES 12

Description of L5 12	
Free short title	Consumer use of sealants and adhesives (outdoor) (12)
Systematic title based on use descriptor	ERC 8F; PC 1
Name of constributing environmental scenario and corresponding ERC	ERC 8f Wide dispersive outdoor use resulting in inclusion into or onto a matrix
Name(s) of contributing consumer scenarios and corresponding PCs/ACs	PC 1 Adhesives, Sealants
	PC 1 Adhesives, Sealants
	PC 1 Adhesives, Sealants

13.2 Conditions of use affecting exposure

According to REACH Regulation (EC) No 1907/2006, as amended by UK REACH Regulations SI 2019/758



Incozol 2

Date of last issue: 03.03.2023 Version 7.2 Print Date 30.04.2024


Revision Date: 30.04.2024

13.2.1 Contributing Scenario (1) controlling environmental exposure for ERC 8F

Operational conditions	
ANNUAL_TONNAGE	99 to/year
Daily amount used at site	0.054247 kg/day
Release times per year	365 days/year
Local freshwater dilution factor	10
Local marine water dilution factor	100
Release fraction to air from process	15 %
Release fraction to wastewater from process	1 %
Release fraction to soil from process	0.500 %
Fraction tonnage to region	10 %
Fraction used at main source	0.200 %
STP	yes
River flow rate	18000 m³/day
Municipal sewage treatment plant discharge	2000000 L/day

13.2.2 Contributing Scenario (2) controlling consumer exposure for PC 1

Name of contributing scenario	PC 1 Adhesives, Sealants			
Scenario subtitle	Mixing loading			
Calculation model	ConsExpo			
Frequency and duration of use				
Inhalation				
Exposure calculation result type	Mean concentration yearly			
Frequency of use	1 per year			
Exposure time	480 min			
Application duration	480 min			
Dermal				
Exposure calculation result type	Internal dose chronic			
Frequency of use	1 per year			
Product characteristics				
Spray application	no			
Product ingredient fraction by weight	100 %			
Mol weight matrix	3,000 g/mol			
Mass transfer rate	- m/min			





Incozol 2


Date of last issue: 03.03.2023 Version 7.2 Print Date 30.04.2024

Revision Date: 30.04.2024

Amounts used			
Inhalation	1.00E4 g		
Dermal	2 g		
Human factors not influenced by risk man	agement		
Exposed skin surface (dermal)	215 cm ²		
Other given operational conditions affection	ng consumers exposure		
Inhalation			
Room volume	1 m ³		
Ventilation rate	1.5 1/h		
Release are is constant			
Release area	1,000 cm ²		
Release temperature	20 °C		
Dermal			
Uptake fraction	100 %		

13.2.3 Contributing Scenario (3) controlling consumer exposure for PC 1

Name of contributing scenario	PC 1 Adhesives, Sealants			
Scenario subtitle	Joint and assembly sealant			
Calculation model	ConsExpo			
Frequency and duration of use				
Inhalation				
Exposure calculation result type	Mean concentration yearly			
Frequency of use	1 per year			
Exposure time	480 min			
Application duration	480 min			
Dermal				
Exposure calculation result type	Internal dose chronic			
Frequency of use	1 per year			
Release duration	2.88E4 sec			
Product characteristics				
Spray application	no			
Product ingredient fraction by weight	100 %			
Mol weight matrix	3,000 g/mol			
Mass transfer rate	- m/min			





Incozol 2

Date of last issue: 03.03.2023 Version 7.2 Print Date 30.04.2024

Revision Date: 30.04.2024

Amounts used				
Inhalation	1.00E4 g			
Human factors not influenced by risk management				
Exposed skin surface (dermal)	2 cm ²			
Contact rate	50 mg/min			
Other given operational conditions affection	ng consumers exposure			
Inhalation				
Room volume	20 m ³			
Ventilation rate	1.5 1/h			
Release area increases over time				
Release area	1.5 cm ²			
Release temperature	20 °C			
Dermal				
Uptake fraction	100 %			

13.2.4 Contributing Scenario (4) controlling consumer exposure for PC 1

Name of contributing scenario	PC 1 Adhesives, Sealants			
Scenario subtitle	Glue to surface			
Calculation model	ConsExpo			
Frequency and duration of use				
Inhalation				
Exposure calculation result type	Mean concentration yearly			
Frequency of use	1 per year			
Exposure time	480 min			
Application duration	480 min			
Dermal				
Exposure calculation result type	Internal dose chronic			
Frequency of use	1 per year			
Release duration	2.88E4 sec			
Product characteristics				
Spray application	no			
Product ingredient fraction by weight	100 %			
Mol weight matrix	3,000 g/mol			
Mass transfer rate	- m/min			

According to REACH Regulation (EC) No 1907/2006, as amended by UK REACH Regulations SI 2019/758



Incozol 2

Date of last issue: 03.03.2023 Version 7.2 Print Date 30.04.2024

Revision Date: 30.04.2024

Amounts used			
Inhalation	1.00E4 g		
Human factors not influenced by risk management			
Exposed skin surface (dermal)	430 cm ²		
Contact rate	30 mg/min		
Other given operational conditions affecting consumers	exposure		
Inhalation			
Room volume	58 m ³		
Ventilation rate	1.5 1/h		
Release area increases over time			
Release area	1.00E4 cm ²		
Release temperature	20 °C		
Dermal			
Uptake fraction	100 %		

13.3 Exposure estimation

13.3.1 Contributing Scenario (1) controlling environmental exposure for ERC8F Consumer use of sealants and adhesives (outdoor)

The quantitative risk characterisation for this environmental exposure has been calculated using EasyTRA.

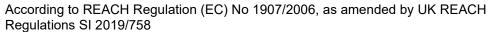
The environmental exposure calculation per compartment is based on the algorithms of the EU TGD 2003 Risk Assessment Spreadsheet Model 1.24a.

13.3.1.1 Aquatic compartment (including sediment)

Compartments	PEC	PNEC	RCR = PEC/PNEC	MSafe kg/d
Freshwater	1.36E-6 mg/L	0.0064 mg/L	0.000212	256.139
Freshwater sediment	5.31E-6 mg/kg _{dwt}	1.047 mg/kg _{dwt}	5.07E-6	1.07E4
Marine water	1.35E-7 mg/L	0.00064 mg/L	0.000211	257.083
Marine water sediment	5.29E-7 mg/kg _{dwt}	0.1047 mg/kg _{dwt}	5.05E-6	1.07E4

13.3.1.2 Terrestrial compartment

Compartments PEC PNEC RCR = MSafe kg/d PEC/PNEC	Compartments	PEC	PNEC	_	MSafe kg/d
---	--------------	-----	------	---	------------





Incozol 2

Revision Date: 30.04.2024

Compartments	PEC	PNEC	RCR = PEC/PNEC	MSafe kg/d
Agricultural soil	9.02E-8 mg/kg _{dwt}	0.3029 mg/kg _{dwt}	2.98E-7	1.61E6

13.3.1.3 Microbiological activity in sewage treatment systems

Compartments	PEC	PNEC	RCR = PEC/PNEC	MSafe kg/d
STP	0.000013 mg/L	18 mg/L	7.17E-7	7.56E4

13.3.2 Contributing Scenario (2) controlling consumer exposure for PC 1 Consumer use of sealants and adhesives (outdoor) Mixing loading

The quantitative risk characterisation for this consumer exposure has been calculated by EasyTRA.

The following table shows the exposure estimations via the oral, dermal and inhalatory route together with the total exposure of consumers over all routes.

Route	Exposure concentration (EC)	DNEL	Risk characterisation ratio = EC/DNEL
dermal longterm systemic	0.091324 mg/kg _{bw} /day	8.3 mg/kg _{bw} /day	0.011003
inhalation longterm systemic (Mean concentration yearly)	0.212928 mg/m ³	6.25 mg/m ³	0.034068
oral	-	-	-
Combined routes	0.130243 mg/kg _{bw} /day	-	0.045071

13.3.3 Contributing Scenario (3) controlling consumer exposure for PC 1 Consumer use of sealants and adhesives (outdoor) Joint and assembly sealant

The quantitative risk characterisation for this consumer exposure has been calculated by EasyTRA.

The following table shows the exposure estimations via the oral, dermal and inhalatory route together with the total exposure of consumers over all routes.

Route	Exposure concentration (EC)	DNEL	Risk characterisation ratio = EC/DNEL
dermal longterm systemic	1.096 mg/kg _{bw} /day	8.3 mg/kg _{bw} /day	0.132035
inhalation longterm systemic (Mean concentration yearly)	0.048128 mg/m ³	6.25 mg/m ³	0.0077

According to REACH Regulation (EC) No 1907/2006, as amended by UK REACH Regulations SI 2019/758



Incozol 2

Date of last issue: 03.03.2023 Version 7.2 Print Date 30.04.2024

Revision Date: 30.04.2024

Route	Exposure concentration (EC)	DNEL	Risk characterisation ratio = EC/DNEL
oral	-	-	-
Combined routes	1.105 mg/kg _{bw} /day	-	0.139735

13.3.4 Contributing Scenario (4) controlling consumer exposure for PC 1 Consumer use of sealants and adhesives (outdoor) Glue to surface

The quantitative risk characterisation for this consumer exposure has been calculated by EasyTRA.

The following table shows the exposure estimations via the oral, dermal and inhalatory route together with the total exposure of consumers over all routes.

Route	Exposure concentration (EC)	DNEL	Risk characterisation ratio = EC/DNEL
dermal longterm systemic	0.657534 mg/kg _{bw} /day	8.3 mg/kg _{bw} /day	0.079221
inhalation longterm systemic (Mean concentration yearly)	0.210552 mg/m ³	6.25 mg/m ³	0.033688
oral	-	-	-
Combined routes	0.696018 mg/kg _{bw} /day	-	0.112909

14.1 Scenario 13: Consumer use of coatings and fillers (indoor) (13)

This scenario is described by the following combinations of use descriptors. The corresponding contributing scenarios are described in the respective subchapters.

Description of ES 13

Free short title	Consumer use of coatings and fillers (indoor) (13)
Systematic title based on use descriptor	ERC 8C; PC 9a, 9b
Name of constributing environmental scenario and corresponding ERC	ERC 8c Wide dispersive indoor use resulting in inclusion into or onto a matrix
Name(s) of contributing consumer scenarios and corresponding PCs/ACs	PC 9a Coatings and Paints, thinners, paint removers
	PC 9b Filler, putties

14.2 Conditions of use affecting exposure

14.2.1 Contributing Scenario (1) controlling environmental exposure for ERC 8C

Operational conditions	
ANNUAL_TONNAGE	99 to/year

According to REACH Regulation (EC) No 1907/2006, as amended by UK REACH Regulations SI 2019/758



Incozol 2

Date of last issue: 03.03.2023 Version 7.2 Print Date 30.04.2024

Revision Date: 30.04.2024

Daily amount used at site	0.054247 kg/day
Release times per year	365 days/year
Local freshwater dilution factor	10
Local marine water dilution factor	100
Release fraction to air from process	15 %
Release fraction to wastewater from process	1 %
Release fraction to soil from process	0 %
Fraction tonnage to region	10 %
Fraction used at main source	0.200 %
STP	yes
River flow rate	18000 m³/day
Municipal sewage treatment plant discharge	2000000 L/day

14.2.2 Contributing Scenario (2) controlling consumer exposure for PC 9a

Name of contributing scenario	PC 9a Coatings and paints, thinners, paint removers		
Scenario subtitle	General coatings		
Calculation model	ConsExpo		
Frequency and duration of use			
Inhalation			
Exposure calculation result type	Mean concentration yearly		
Frequency of use	1 per year		
Exposure time	480 min		
Application duration	480 min		
Dermal			
Exposure calculation result type	Internal dose chronic		
Frequency of use	1 per year		
Product characteristics			
Spray application	no		
Product ingredient fraction by weight	100 %		
Mol weight matrix	3,000 g/mol		
Mass transfer rate	- m/min		
Amounts used			
Inhalation	1.00E4 g		
Dermal	0.250 g		

According to REACH Regulation (EC) No 1907/2006, as amended by UK REACH Regulations SI 2019/758



Incozol 2

Date of last issue: 03.03.2023 Version 7.2 Print Date 30.04.2024

Revision Date: 30.04.2024

Human factors not influenced by risk management			
Exposed skin surface (dermal)	108 cm ²		
Other given operational conditions affecting consumers	exposure		
Inhalation			
Room volume	34 m ³		
Ventilation rate	0.600 1/h		
Release area increases over time			
Release area	1.50E5 cm ²		
Release temperature	15 °C		
Dermal			
Uptake fraction	100 %		

14.2.3 Contributing Scenario (3) controlling consumer exposure for PC 9b

Name of contributing scenario	PC 9b Fillers, putties, plasters, modelling clay	
Scenario subtitle	Fillers, putties	
Calculation model	ConsExpo	
Frequency and duration of use		
Inhalation		
Exposure calculation result type	Mean concentration yearly	
Frequency of use	3 per year	
Exposure time	480 min	
Application duration	480 min	
Dermal		
Exposure calculation result type	Internal dose chronic	
Frequency of use	3 per year	
Product characteristics		
Spray application	no	
Product ingredient fraction by weight	100 %	
Mol weight matrix	3,000 g/mol	
Mass transfer rate	- m/min	
Amounts used		
Inhalation	1.00E4 g	
Dermal	0.050 g	
Human factors not influenced by risk manage	ment	

According to REACH Regulation (EC) No 1907/2006, as amended by UK REACH Regulations SI 2019/758



Incozol 2

Date of last issue: 03.03.2023 Version 7.2 Print Date 30.04.2024

Revision Date: 30.04.2024

Exposed skin surface (dermal)	22 cm ²		
Other given operational conditions affecting consumers exposure			
Inhalation			
Room volume	20 m ³		
Ventilation rate	0.600 1/h		
Release area increases over time			
Release area	200 cm^2		
Release temperature	20 °C		
Dermal			
Uptake fraction	100 %		

14.3 Exposure estimation

14.3.1 Contributing Scenario (1) controlling environmental exposure for ERC8C *Consumer use of coatings and fillers (indoor)*

The quantitative risk characterisation for this environmental exposure has been calculated using EasyTRA.

The environmental exposure calculation per compartment is based on the algorithms of the EU TGD 2003 Risk Assessment Spreadsheet Model 1.24a.

14.3.1.1 Aquatic compartment (including sediment)

Compartments	PEC	PNEC	RCR = PEC/PNEC	MSafe kg/d
Freshwater	1.36E-6 mg/L	0.0064 mg/L	0.000212	256.139
Freshwater sediment	5.31E-6 mg/kg _{dwt}	1.047 mg/kg _{dwt}	5.07E-6	1.07E4
Marine water	1.35E-7 mg/L	0.00064 mg/L	0.000211	257.083
Marine water sediment	5.29E-7 mg/kg _{dwt}	0.1047 mg/kg _{dwt}	5.05E-6	1.07E4

14.3.1.2 Terrestrial compartment

Compartments	PEC	PNEC	RCR = PEC/PNEC	MSafe kg/d
Agricultural soil	9.02E-8 mg/kg _{dwt}	0.3029 mg/kg _{dwt}	2.98E-7	1.61E6

14.3.1.3 Microbiological activity in sewage treatment systems

According to REACH Regulation (EC) No 1907/2006, as amended by UK REACH Regulations SI 2019/758



Incozol 2

Date of last issue: 03.03.2023 Version 7.2 Print Date 30.04.2024

Revision Date: 30.04.2024

Compartments	PEC	PNEC	RCR = PEC/PNEC	MSafe kg/d
STP	0.000013 mg/L	18 mg/L	7.17E-7	7.56E4

14.3.2 Contributing Scenario (2) controlling consumer exposure for PC 9a Consumer use of coatings and fillers (indoor) General coatings

The quantitative risk characterisation for this consumer exposure has been calculated by EasyTRA.

The following table shows the exposure estimations via the oral, dermal and inhalatory route together with the total exposure of consumers over all routes.

Route	Exposure concentration (EC)	DNEL	Risk characterisation ratio = EC/DNEL
dermal longterm systemic	0.011416 mg/kg _{bw} /day	8.3 mg/kg _{bw} /day	0.001375
inhalation longterm systemic (Mean concentration yearly)	0.216277 mg/m ³	6.25 mg/m ³	0.034604
oral	-	-	-
Combined routes	0.050946 mg/kg _{bw} /day	-	0.03598

14.3.3 Contributing Scenario (3) controlling consumer exposure for PC 9b Consumer use of coatings and fillers (indoor) Fillers, putties

The quantitative risk characterisation for this consumer exposure has been calculated by EasyTRA.

The following table shows the exposure estimations via the oral, dermal and inhalatory route together with the total exposure of consumers over all routes.

Route	Exposure concentration (EC)	DNEL	Risk characterisation ratio = EC/DNEL
dermal longterm systemic	0.006849 mg/kg _{bw} /day	8.3 mg/kg _{bw} /day	0.000825
inhalation longterm systemic (Mean concentration yearly)	0.607748 mg/m ³	6.25 mg/m ³	0.09724
oral	-	-	-
Combined routes	0.117932 mg/kg _{bw} /day	-	0.098065

15.1 Scenario 14: Consumer use of coatings and fillers (outdoor) (14)

This scenario is described by the following combinations of use descriptors. The corresponding contributing scenari-

According to REACH Regulation (EC) No 1907/2006, as amended by UK REACH Regulations SI 2019/758



Incozol 2

Date of last issue: 03.03.2023 Version 7.2 Print Date 30.04.2024

Revision Date: 30.04.2024

os are described in the respective subchapters.

Description of ES 14

Free short title	Consumer use of coatings and fillers (outdoor) (14)
Systematic title based on use descriptor	ERC 8F; PC 9a, 9b
Name of constributing environmental scenario and corresponding ERC	ERC 8f Wide dispersive outdoor use resulting in inclusion into or onto a matrix
Name(s) of contributing consumer scenarios and corresponding PCs/ACs	PC 9a Coatings and Paints, thinners, paint removers
	PC 9b Filler, putties

15.2 Conditions of use affecting exposure

15.2.1 Contributing Scenario (1) controlling environmental exposure for ERC 8F

Operational conditions	
ANNUAL_TONNAGE	99 to/year
Daily amount used at site	0.054247 kg/day
Release times per year	365 days/year
Local freshwater dilution factor	10
Local marine water dilution factor	100
Release fraction to air from process	15 %
Release fraction to wastewater from process	1 %
Release fraction to soil from process	0.500 %
Fraction tonnage to region	10 %
Fraction used at main source	0.200 %
STP	yes
River flow rate	18000 m³/day
Municipal sewage treatment plant discharge	2000000 L/day

15.2.2 Contributing Scenario (2) controlling consumer exposure for PC 9a

Name of contributing scenario PC 9a Coatings and paints, thinners, paint removers		
Scenario subtitle	General coatings	
Calculation model	ConsExpo	
Frequency and duration of use		
Inhalation		
Exposure calculation result type Mean concentration yearly		
Frequency of use	1 per year	

According to REACH Regulation (EC) No 1907/2006, as amended by UK REACH Regulations SI 2019/758



Incozol 2

Date of last issue: 03.03.2023 Version 7.2 Print Date 30.04.2024

Revision Date: 30.04.2024

Nevision Date: 30.04.2024				
Exposure time	480 min			
Application duration	480 min			
Dermal				
Exposure calculation result type	Internal dose chronic			
Frequency of use	1 per year			
Product characteristics				
Spray application	no			
Product ingredient fraction by weight	100 %			
Mol weight matrix	3,000 g/mol			
Mass transfer rate	- m/min			
Amounts used				
Inhalation	1.00E4 g			
Dermal	0.250 g			
Human factors not influenced by risk management				
Exposed skin surface (dermal)	108 cm^2			
Other given operational conditions affecting co	onsumers exposure			
Inhalation				
Room volume	34 m^3			
Ventilation rate	1.5 1/h			
Release are is constant				
Release area	1.50E5 cm ²			
Release temperature	20 °C			
Dermal				
Uptake fraction	100 %			

15.2.3 Contributing Scenario (3) controlling consumer exposure for PC 9b

Name of contributing scenario	PC 9b Fillers, putties, plasters, modelling clay	
Scenario subtitle	Fillers, putties	
Calculation model	ConsExpo	
Frequency and duration of use		
Inhalation		
Exposure calculation result type	Mean concentration yearly	
Frequency of use	3 per year	
Exposure time	480 min	

According to REACH Regulation (EC) No 1907/2006, as amended by UK REACH Regulations SI 2019/758



Incozol 2

Date of last issue: 03.03.2023 Version 7.2 Print Date 30.04.2024

Revision Date: 30.04.2024

Application duration	480 min		
Dermal			
Exposure calculation result type	Internal dose chronic		
Frequency of use	3 per year		
Product characteristics			
Spray application	no		
Product ingredient fraction by weight	100 %		
Mol weight matrix	3,000 g/mol		
Mass transfer rate	- m/min		
Amounts used			
Inhalation	1.00E4 g		
Dermal	0.050 g		
Human factors not influenced by risk management			
Exposed skin surface (dermal)	22 cm ²		
Other given operational conditions affecting consumers exposure			
Inhalation			
Room volume	20 m ³		
Ventilation rate	1.5 1/h		
Release area increases over time			
Release area	200 cm^2		
Release temperature	20 °C		
Dermal			
Uptake fraction	100 %		

15.3 Exposure estimation

15.3.1 Contributing Scenario (1) controlling environmental exposure for ERC8F Consumer use of coatings and fillers (outdoor)

The quantitative risk characterisation for this environmental exposure has been calculated using EasyTRA.

The environmental exposure calculation per compartment is based on the algorithms of the EU TGD 2003 Risk Assessment Spreadsheet Model 1.24a.

15.3.1.1 Aquatic compartment (including sediment)

PEC/PNEC	Compartments	PEC	PNEC	RCR = PEC/PNEC	MSafe kg/d
----------	--------------	-----	------	-------------------	------------

According to REACH Regulation (EC) No 1907/2006, as amended by UK REACH Regulations SI 2019/758



Incozol 2

Date of last issue: 03.03.2023 Version 7.2 Print Date 30.04.2024

Revision Date: 30.04.2024

Compartments	PEC	PNEC	RCR = PEC/PNEC	MSafe kg/d
Freshwater	1.36E-6 mg/L	0.0064 mg/L	0.000212	256.139
Freshwater sediment	5.31E-6 mg/kg _{dwt}	1.047 mg/kg _{dwt}	5.07E-6	1.07E4
Marine water	1.35E-7 mg/L	0.00064 mg/L	0.000211	257.083
Marine water sediment	5.29E-7 mg/kg _{dwt}	0.1047 mg/kg _{dwt}	5.05E-6	1.07E4

15.3.1.2 Terrestrial compartment

Compartments	PEC	PNEC	RCR = PEC/PNEC	MSafe kg/d
Agricultural soil	9.02E-8 mg/kg _{dwt}	0.3029 mg/kg _{dwt}	2.98E-7	1.61E6

15.3.1.3 Microbiological activity in sewage treatment systems

Compartments	PEC	PNEC	RCR = PEC/PNEC	MSafe kg/d
STP	0.000013 mg/L	18 mg/L	7.17E-7	7.56E4

15.3.2 Contributing Scenario (2) controlling consumer exposure for PC 9a Consumer use of coatings and fillers (outdoor) General coatings

The quantitative risk characterisation for this consumer exposure has been calculated by EasyTRA.

The following table shows the exposure estimations via the oral, dermal and inhalatory route together with the total exposure of consumers over all routes.

Route	Exposure concentration (EC)	DNEL	Risk characterisation ratio = EC/DNEL
dermal longterm systemic	0.011416 mg/kg _{bw} /day	8.3 mg/kg _{bw} /day	0.001375
inhalation longterm systemic (Mean concentration yearly)	0.212928 mg/m ³	6.25 mg/m ³	0.034068
oral	-	-	-
Combined routes	0.050334 mg/kg _{bw} /day	-	0.035444

15.3.3 Contributing Scenario (3) controlling consumer exposure for PC 9b Consumer use of coatings and fillers (outdoor) Fillers, putties

According to REACH Regulation (EC) No 1907/2006, as amended by UK REACH Regulations SI 2019/758



Incozol 2

Date of last issue: 03.03.2023 Version 7.2 Print Date 30.04.2024

Revision Date: 30.04.2024

The quantitative risk characterisation for this consumer exposure has been calculated by EasyTRA.

The following table shows the exposure estimations via the oral, dermal and inhalatory route together with the total exposure of consumers over all routes.

Route	Exposure concentration (EC)	DNEL	Risk characterisation ratio = EC/DNEL
dermal longterm systemic	0.006849 mg/kg _{bw} /day	8.3 mg/kg _{bw} /day	0.000825
inhalation longterm systemic (Mean concentration yearly)	0.596485 mg/m ³	6.25 mg/m ³	0.095438
oral	-	-	-
Combined routes	0.115874 mg/kg _{bw} /day	-	0.096263

According to REACH Regulation (EC) No 1907/2006, as amended by UK REACH Regulations SI 2019/758



Incozol 2

Date of last issue: 03.03.2023 Version 7.2 Print Date 30.04.2024

Revision Date: 30.04.2024

Annex I: ART-Report

Conditions for all uses described in table below:

Exposure time 480 min
Product type liquid
Activity coefficient 1 (default)
Housekeeping in place yes

PROC	4	5	8a	8b
Setting	Industrial	Industrial	Industrial	Industrial
Process temperature	Room temperature (15- 25 °C)	Room temperature (15- 25 °C)	Room temperature (15- 25 °C)	Room temperature (15- 25 °C)
Vapour pressure	2,5 Pa	2,5 Pa	2,5 Pa	2,5 Pa
Liquid weight fraction	1	1	1	1
Viscosity	medium (like oil)	medium (like oil)	medium (like oil)	medium (like oil)
Near/Far field (NF/FF)	FF	FF	NF	NF
Activity class	Activities with agitated surfaces	Activities with agitated surfaces	Falling liquids	Falling liquids
Situation	Open surface > 3 m²	Open surface > 3 m²	Transfer of liquid product with flow of > 1000 L/minute	Transfer of liquid product with flow of > 1000 L/minute
Primary control measures	Low level of containment	None	None	Low level of containment
Secondary control measures	None	None	None	None
Work area	Indoors	Indoors	Indoors	Indoors
Room size and ventilation	Any size, 3 ACH	Any size, 3 ACH	Any size, 3 ACH	Any size, 3 ACH

According to REACH Regulation (EC) No 1907/2006, as amended by UK REACH Regulations SI 2019/758



Incozol 2

Date of last issue: 03.03.2023 Version 7.2 Print Date 30.04.2024

Revision Date: 30.04.2024

Long-term Inhalative Exposure Estimate (upper limit of the interquartile confidence interval of the 75th percentil full-shift exposure)	0.2 mg/m ³	2 mg/m³	4.5 mg/m³	0.46 mg/m ³	
---	-----------------------	---------	-----------	------------------------	--

According to REACH Regulation (EC) No 1907/2006, as amended by UK REACH Regulations SI 2019/758



Incozol 2

Date of last issue: 03.03.2023 Version 7.2 Print Date 30.04.2024

Revision Date: 30.04.2024

PROC	9	8a	8a	10	10
Setting	Industrial	Professional	Professional	Professional	Professional
Process temperature	Room temperature (15- 25 °C)	Room temperature (15- 25 °C)	Room temperature (15- 25 °C)	Room temperature (15- 25 °C)	Room temperature (15- 25 °C)
Vapour pressure	2,5 Pa	2,5 Pa	2,5 Pa	2,5 Pa	2,5 Pa
Liquid weight fraction	1	0.2	0.2	0.2	0.2
Viscosity	medium (like oil)	medium (like oil)	medium (like oil)	medium (like oil)	medium (like oil)
Near/Far field (NF/FF)	NF	NF	NF	NF	NF
Activity class	Falling liquids	Falling liquids	Falling liquids	Spreading of liquid products	Spreading of liquid products
Situation	Transfer of liquid product with flow of > 1000 L/minute	Transfer of liquid product with flow of > 1000 L/minute	Transfer of liquid product with flow of > 1000 L/minute	Spreading of liquids at sur- faces or work pieces > 3 m ² / hour	Spreading of liquids at sur- faces or work pieces > 3 m ² / hour
Primary control measures	None	None	None	None	None
Secondary control measures	None	None	None	None	None
Work area	Indoors	Indoors	Outdoors	Indoors	Outdoors
Room size and ventilation	Any size, 3 ACH	Any size, 3 ACH	-	Any size, 3 ACH	-
Long-term Inhalative Exposure Estimate (upper limit of the inter- quartile confidence inter- val of the 75th percentil full-shift exposure)	0.46 mg/m ³	0.91 mg/m ³	1.1 mg/m³	0.31 mg/m ³	0.36 mg/m ³